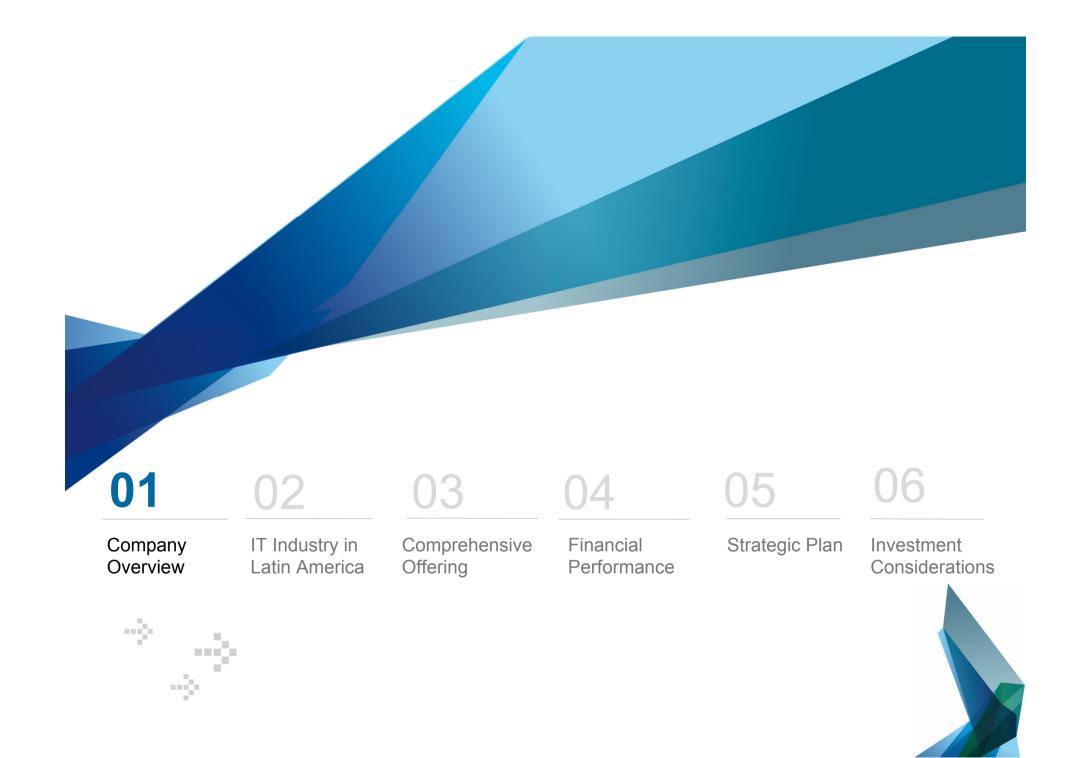


Corporate Presentation



A genuine Regional Player



Founded in Chile in 1974, SONDA has more than **36 years of experience**

Present in 9 countries in the region, with +1.000 cities under coverage

Over 10.000 employees in the region out of which more than 6,000 are based in Brazil

A proven Business Model

With US\$ 952 million in revenues in FY10 and US\$ 285 million in 4Q10, SONDA is the largest Latin American IT Services provider and an undisputed leader in systems integration, support and IT outsourcing

- Expansion started in Latin America by entering in Peru in 1984 expanding - 3to other eight other countries in Latin America
- --3-

Corporate market recognizes SONDA as an independent and comprehensive service provider, with world-class credentials and quality certifications

Core business model is based on developing long term relationships, closeness and contact with customers, through its more than 8,000 IT professionals

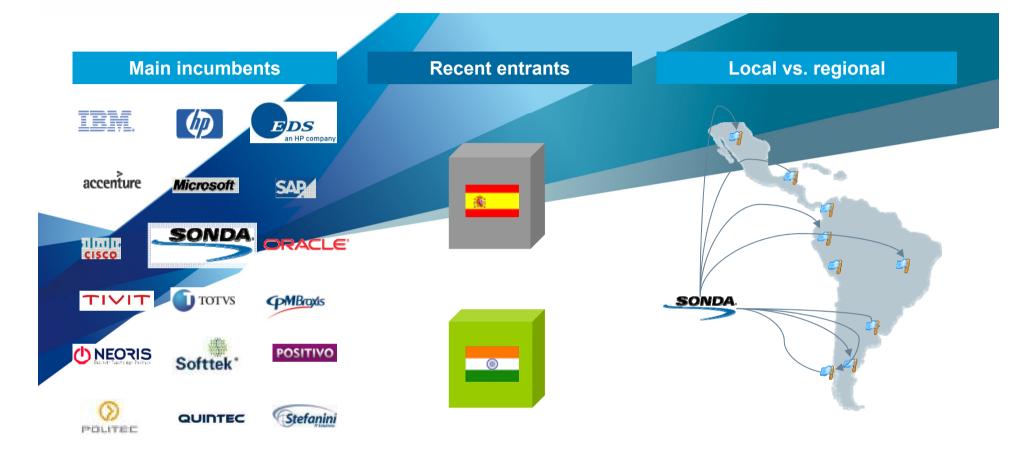
Positive financial results as a consequence of a successful regional expansion, increase in high value-added revenues and strength of recurring revenues

-

2010-2012 Investment plan for US\$ 500 million intended to continue consolidating SONDA regional leading position

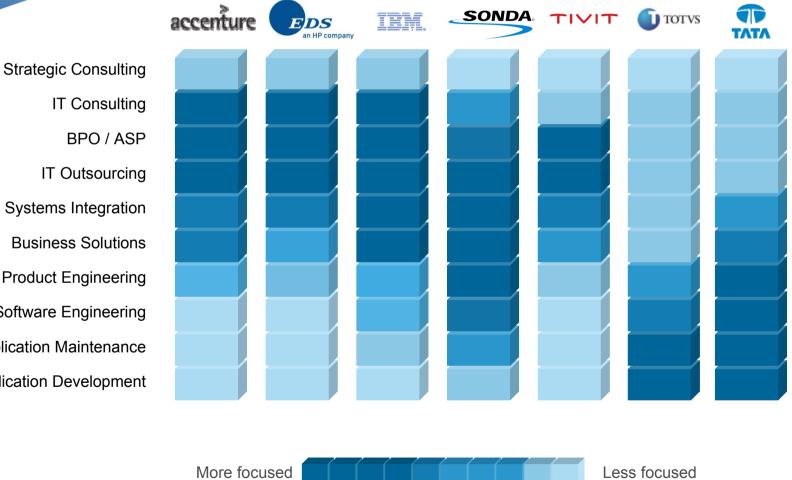


Competitive Landscape in Latin America



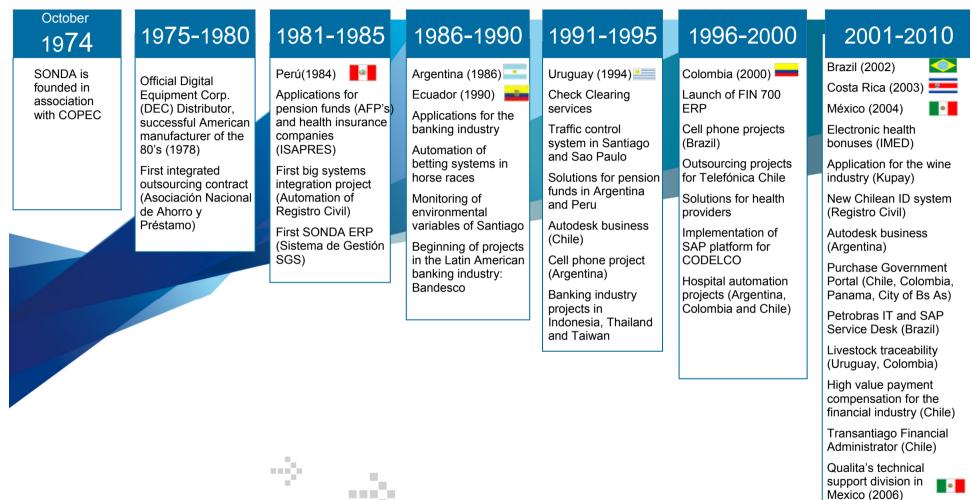
- SONDA began its regional expansion in 1984 and today has the largest Latin American Regional IT Services network
- Recent attempts from local providers to expand across the region, especially Brazilian companies

Competitive Landscape IT Services Spectrum



IT Consulting **BPO / ASP** IT Outsourcing Systems Integration **Business Solutions Product Engineering** Software Engineering **Application Maintenance** Application Development

Solid Track Record

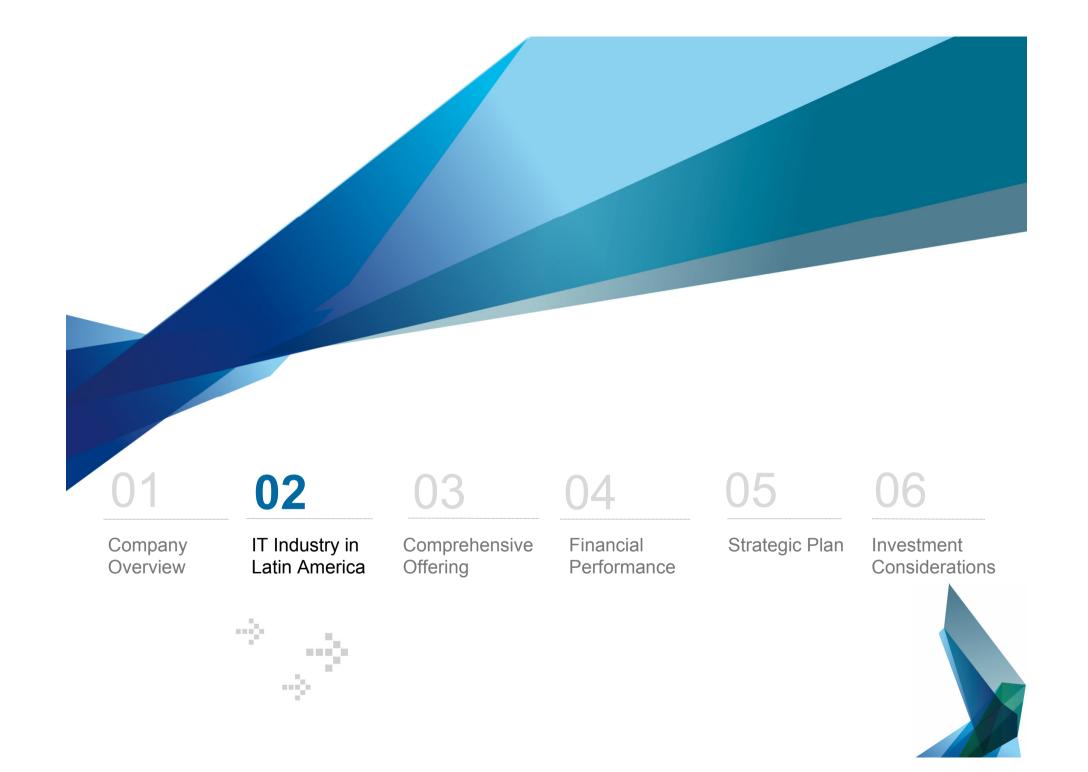


Procwork (2007)

Telsinc (2010) Softeam (2010) Kaizen (2010)

Red Colombia(2008)





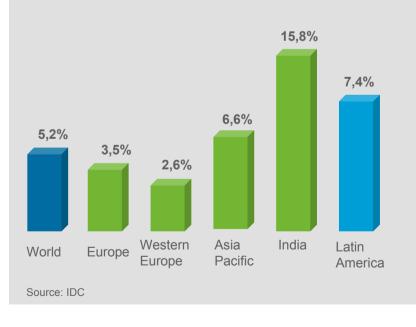
Latin America, one of the fastest growing Region in the World

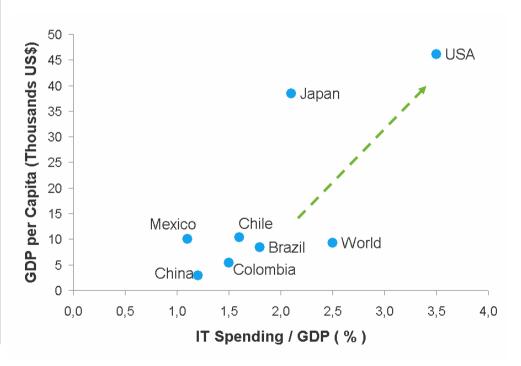
Latin America is the world's second fastest region in IT Investment growth

Growth in IT Investment, CAGR 2009-2014

There is a significant gap in IT Investment as a percentage of GDP between developed economies and Latin American countries

IT Spending as a percentage of GDP Year 2009





Latin America, one of the fastest growing Region in the World



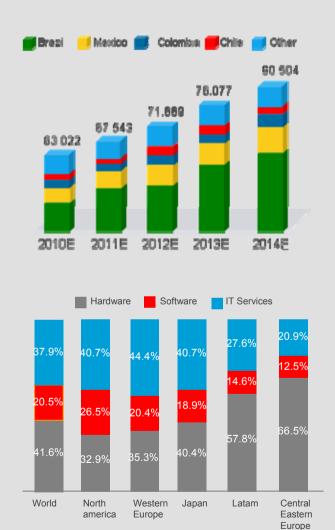




- Investment in IT services is growing at rates above 10%
- Brazil leads the adoption of information technologies in the region



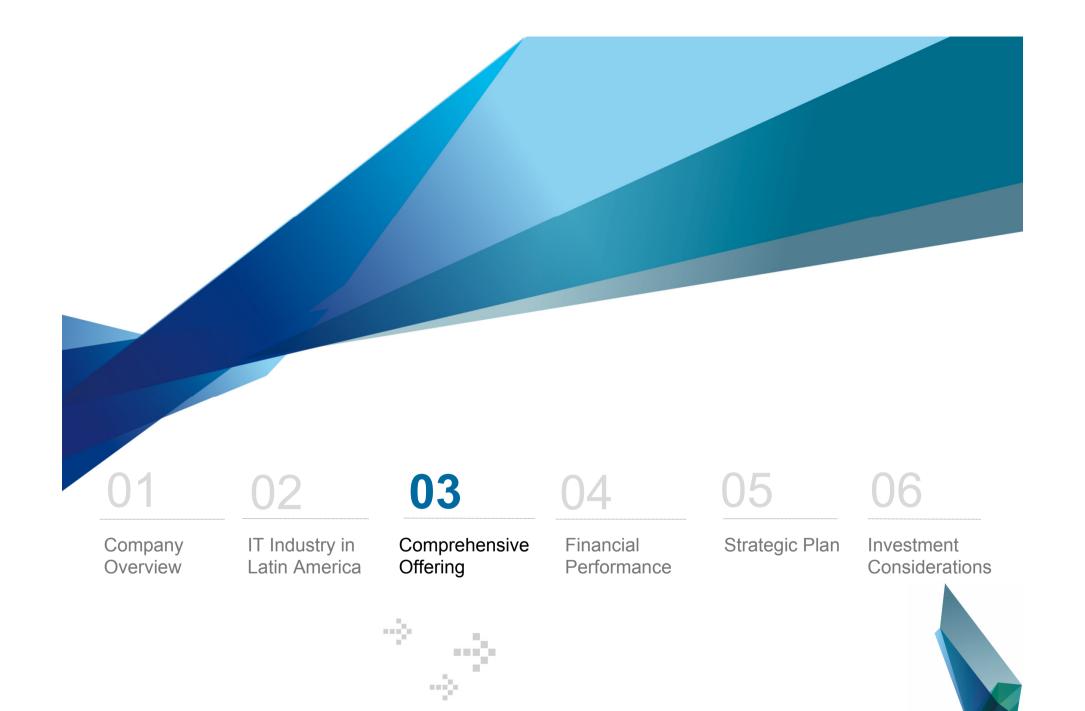
IT Services and Software investment in Brazil expected for 2014



Source: IDC

Favorable Outlook for IT Industry in Latin America







CAPACITY to design technological solutions covering a wide range of business needs





Comprehensive Offering





Solving business problems and needs through solutions based in IT usage



Comprehensive offering ranging from the delivery of infrastructure and support services to largescale and complex systems integration projects and full IT outsourcing

IT Services

IT INFRASTRUCTURE SUPPORT PROJECTS AND SYSTEMS



IT SERVICES

MANAGED SERVICES



PROFESSIONAL SERVICES


INTEGRATION



DATACENTER



CLOUD COMPUTING



IT OUTSOURCING



Applications

BUSINESS APPLICATIONS

APPLICATIONS

APPLICATION







APPLICATION

IMPLEMENTATION AND SUPPORT







INFRASTRUCTURE




PLATFORMS




VALUE SOLUTIONS

Alliances with World Class Vendors





Timely answers to customers' requests





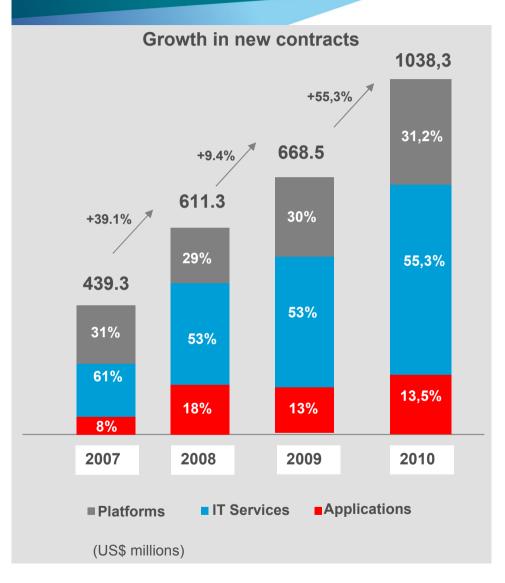
Strong Customer Base

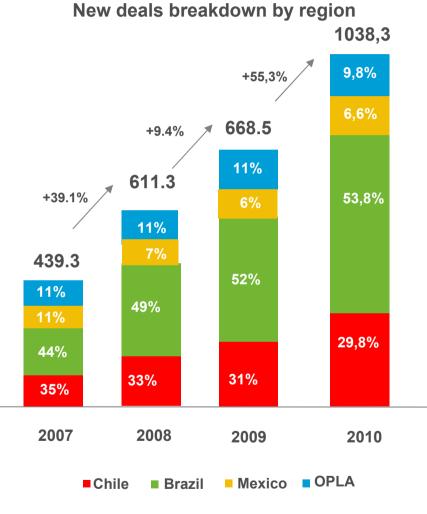


Our customers are leading companies in their industries

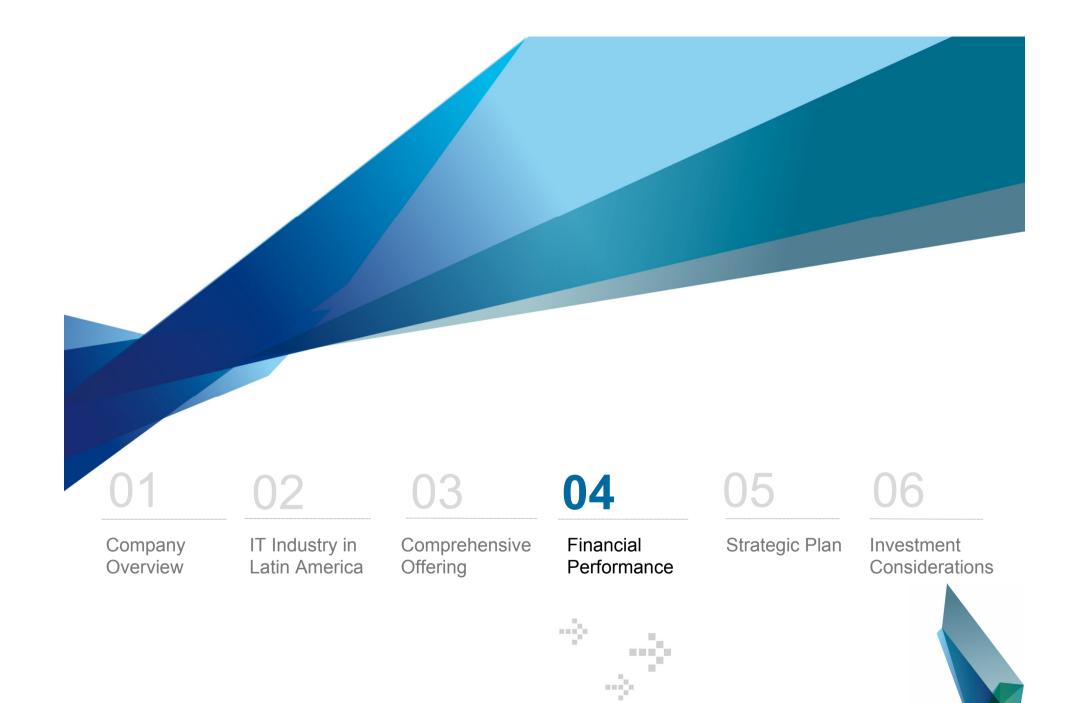
More than 5,000 throughout Latin America

New Contracts supporting a solid Revenue Base

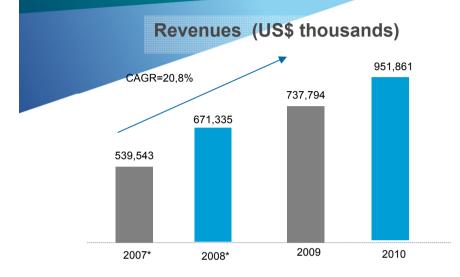




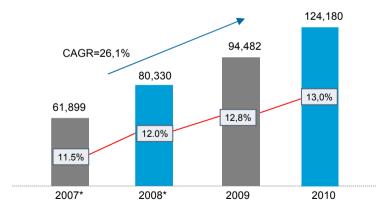
(US\$ millions)



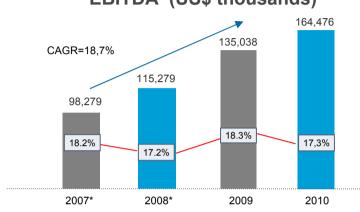
Financial Performance



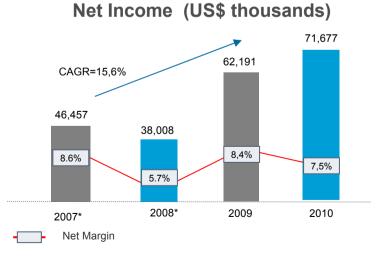
Operating Income (US\$ thousands)



Notes: * 2007 and 2008 annual figures under Chilean GAAP.



EBITDA Margin




EBITDA (US\$ thousands)

Financial summary

FINANCIAL SUMMARY				
(in ThUS\$)	2007*	2008*	2009	2010
Income Statement				
Revenues	539.543	671.335	737.794	951.861
Platforms	149.760	162.422	194.874	312.766
IT Services	340.073	429.112	435.777	522.946
Applications	49.709	79.801	107.143	116.149
Costs of sales	-428.608	-523.410	-575.375	-729.998
Administrative and selling expenses	-49.036	-67.595	-67.936	-97.683
Operating income	61.899	80.330	94.482	124.180
EBITDA	98.279	115.279	135.038	164.476
Net Income	46.457	38.008	62.191	71.677
Balance Sheet	2007	2008	2009	2010
Cash & equivalents	121.952	67.971	220.097	45.129
Financial Investments	0	0	30.351	139.175
Current Assets	351.115	288.249	498.393	576.124
Total Assets	694.866	597.614	893.872	1.121.613
Financial Debt	82.537	53.568	38.482	33.514
Corporate Bonds	0	0	122.508	136.253
Total Shareholders' Equity	478.128	437.323	452.849	490.672
Financial Ratios	2007	2008	2009	2010
Gross Margin (%)	20,6%	22,0%	22,0%	23,3%
Operating Margin (%)	11,5%	12,0%	12,8%	13,0%
EBITDA Margin (%)	18,2%	17,2%	18,3%	17,3%
Net Margin (%)	8,6%	5,7%	8,4%	7,5%
Financial Leverage (times)	0,17x	0,12x	0,36x	0,35x
ROE (%)	9,7%	8,9%	27,5%	29,2%

Notes: * 2007 and 2008 annual figures under Chilean GAAP



Investment Plan 2010 - 2012

- Regional leader in systems integration, IT services and solutions
- Independent provider with an integrated approach, with worldclass credentials and certifications, focused on corporate market
- Experienced integrator with recognized capabilities in large scale projects with social and economic impact
- Service model based on developing long term relationships, closeness and constant contact with clients
- Positive financial results as a consequence of a successful regional expansion, increased revenues with high value-added and strength of recurring revenues

шö

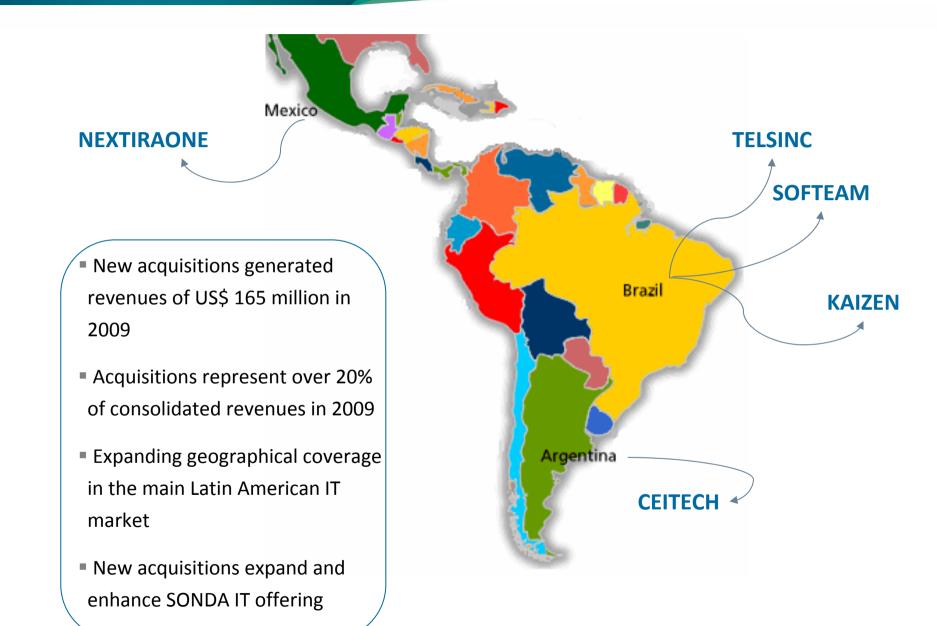


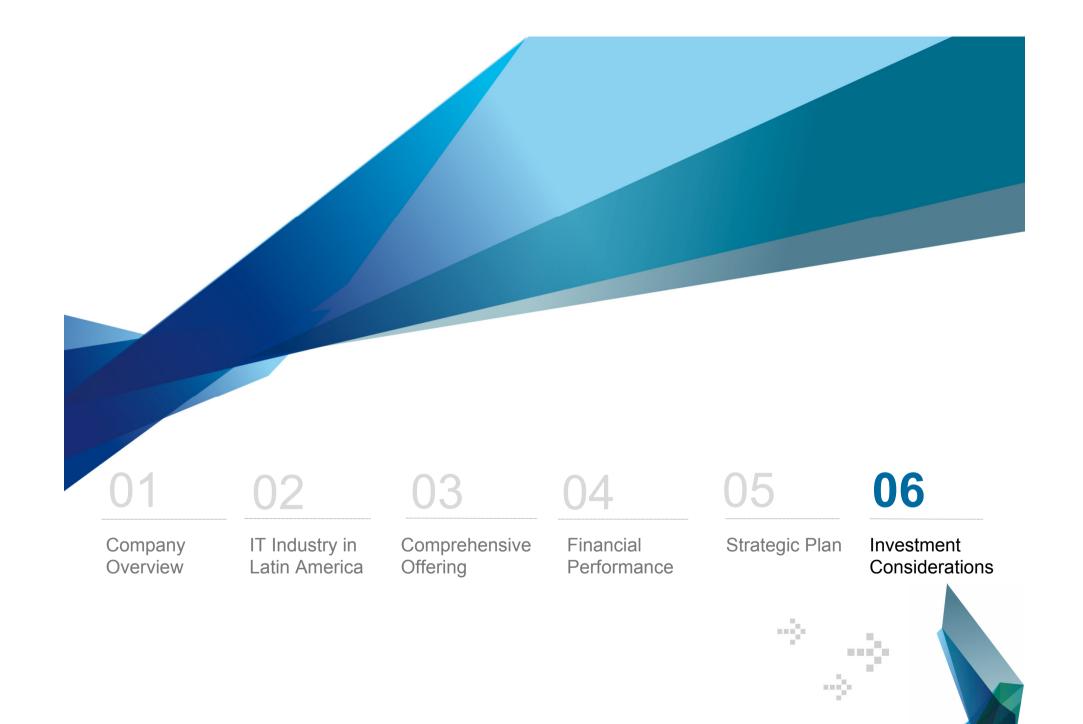
Total investment of US\$ 500 million to finance:

- Implementation of new systems integration projects in Latin America
- Strengthening the positioning in Brazil, expanding territorial coverage and taking advantage of the new cycle of economic expansion
- New acquisitions in Brazil, Mexico, Colombia and other countries with potential
- Developing high value-added business lines throughout the region



2010 Acquisitions Strengthening position in Brazil, Mexico and Argentina





Key Investment Considerations

- The leading Latin American IT services company
- 36 years of consistent profitability
- Present in markets with high growth potential
- #1 in high value-added segments
- Diversified blue chip customer base
- High percentage of recurring revenue
- Strong investment plan to continue consolidating regional position
- Excellent opportunity to invest in the IT industry of Latin America



Tel (56-2) 657 50 00 Fax (56-2) 657 54 10 Teatinos 500, Santiago, CHILE www.SONDA.com