

A genuine regional player



Founded in Chile in 1974, SONDA has more than 37 years of experience

Present in
10 countries in
the region, with
+1,000 cities
under coverage

Over 12,500 employees in the region out of which more than 5,500 are based in Brazil

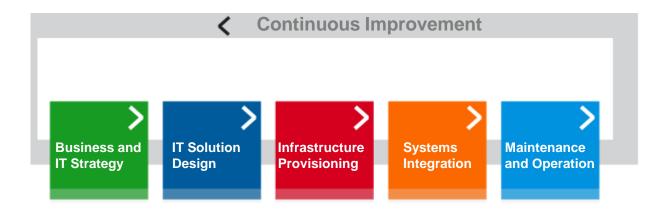
What we do for our customers



Comprehensive IT offerings


We are a comprehensive provider of IT solutions with a vast experience in offering services for resolving from the simplest needs through to the most complex, with a business focus aligned to our clients' strategies.

IT Adoption Lifecycle



Comprehensive offering









IT SERVICES

APPLICATIONS

PLATFORMS

Solving business problems and needs through solutions based on Information Technology

Comprehensive offering ranging from the delivery of infrastructure and support services to large-scale and complex systems integration projects and full IT outsourcing

Strong customer base

Manufacturing

i-med

(oca Cola

Fundación Santa Fe de Bogotá **Finance**

Banamex Banco de Chile

GRUPOMEXICO.



Our customers



Telecom


Retail

WAL*MART



Retirement Fund Management Solution

A replicable business model





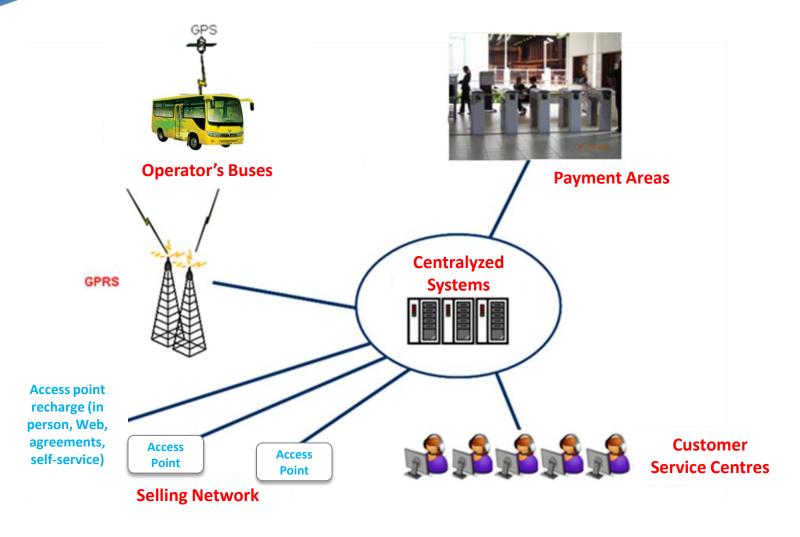


Case study



Public Transportation Payment Solution - Panama

A major IT Outsourcing contract





Coverage and support for Business Apps

Largest Service Desk in Latam



45,000 IT users

1,000,000 Service Desk Calls

24x7x365
Operation Support







America, Europe and Australia



- ✓ Remote support for users in Brazil, United States, France and Australia
- ✓On site support covering more than 11,000 hardware and software items
- ✓ Relationship management with customers and suppliers of Embraer

+11,000
Hardware / Software
on site support

40,000 Service Desk Calls

1,200
Field services events






Reducing costs by intensive use of IT Services

SAP Outsourcing Services








Alliances with "World Class Vendors"





ISO 9001:2008

Quality management system based on processes and focused on continuous improvement and customer satisfaction

ITIL IT Infrastructure Library

Best practices for managing IT services

PMO Project Management Office

Quality methodology in managing

projects

CMMI Capability Maturity Model Integrated

Best practices for the development of

application systems

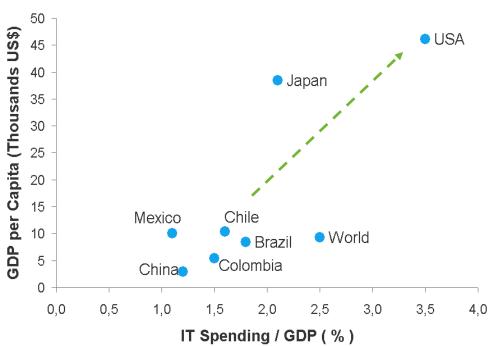


Latin America, still behind in IT adoption

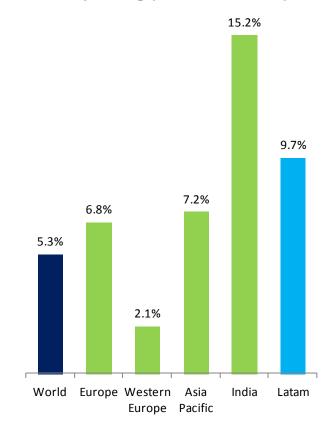


There is a significant gap in the IT - Investment as a percentage of GDP between developed and emerging economies





IT Spending (CAGR 2010-2015)



Favorable outlook for IT industry in Latin America



9.7% CAGR (2010-2015) LATIN AMERICA

10.0%

CAGR (2010-2015) IN STRATEGIC MARKETS 10.5%

BRAZIL

CAGR

2010-2015



9.2%

MEXICO

CAGR

2010-2015



9.8%

CHILE

CAGR

2010-2015



8.2%

COLOMBIA

CAGR

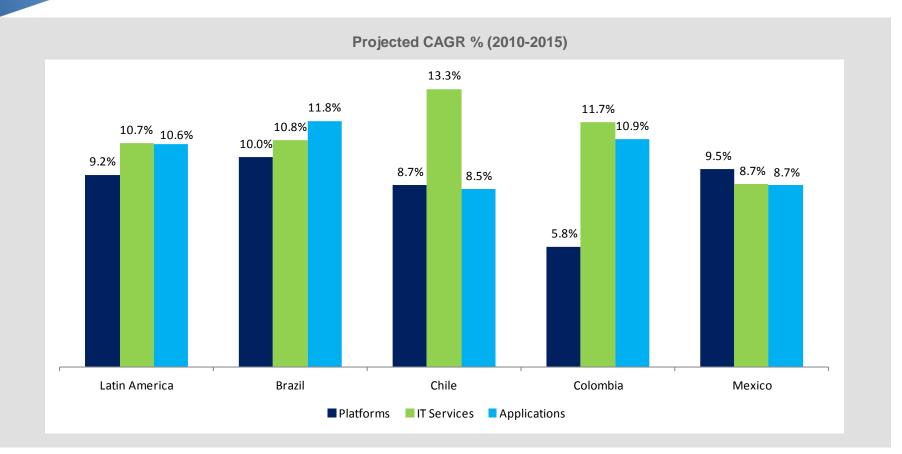
2010-2015



10.7% CAGR (2010-2015) IT SERVICES IN LATAM

Favorable outlook for IT industry in Latin America

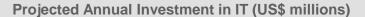




Source: IDC

Favorable outlook for IT industry in Latin America







Breakdown by Country



Source: IDC

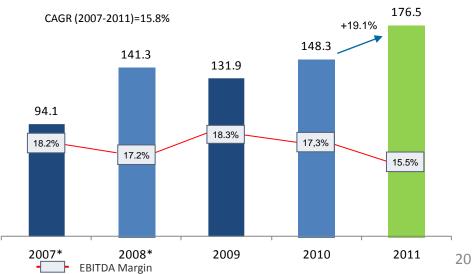


Recent financial performance



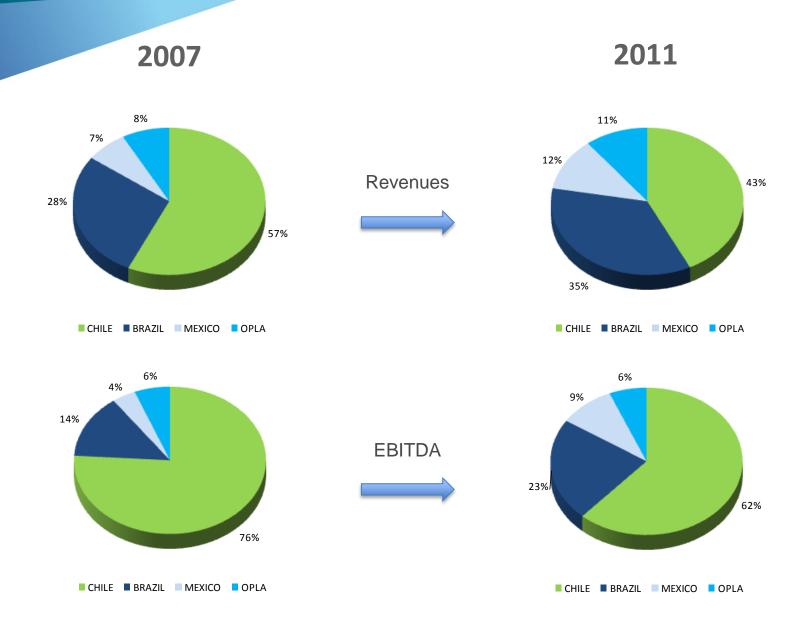


EBITDA (US\$ million)



Revenues and EBITDA evolution 2007-2011

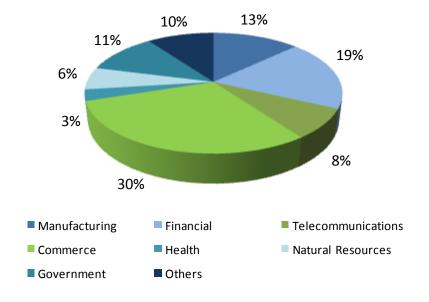


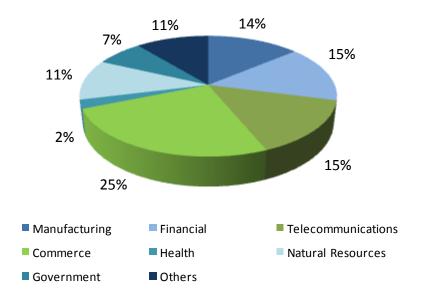


Revenues breakdown by industry









2010 – 2011 Consolidated Results

(US\$ million)	FY11	FY10	Var %	4Q11	4Q10	Var %
Revenues	1,141.8	858.0	33.1%	377.3	257.0	46.8%
EBIT	132.8	111.9	18.7%	42.7	38.1	11.9%
Operating Margin	11.6%	13.0%		11.3%	14.8%	
EBITDA	176.5	148.3	19.1%	56.6	47.5	19.2%
EBITDA Margin	15.5%	17.3%		15.0%	18.5%	
Net Income Net Margin	78.2 6.9%	64.6 7.5%	21.1%	28.2 7.5%	11.2 4.4%	152.0%



- ✓ Extensive background in the development of complex IT projects for the modernization of both public institutions and private sector
- ✓ Prestige earned for decades, characterized by a deep service culture

(US\$ million)	FY11	FY10	Var %	4Q11	4Q10	Var %
Revenues	487.2	383.9	26.9%	183.1	108.4	68.9%
EBIT	80.3	66.5	20.7%	27.0	22.8	18.1%
Operating Margin	16.5%	17.3%		14.7%	21.0%	
EBITDA	108.8	93.0	17.0%	36.5	29.3	24.6%
EBITDA Margin	22.3%	24.2%		19.9%	27.0%	

Market leader with over US \$487 million in revenues for 2011



BRAZIL




- ✓ Major player in Brazil with deep market knowledge
- ✓ Broad portfolio of blue-chip clients
- ✓ Extensive service network with national coverage

(US\$ million)	FY11	FY10	Var %	4Q11	4Q10	Var %
Revenues	401.4	316.5	26.8%	111.6	87.7	27.3%
EBIT	32.5	32.7	-0.7%	8.6	9.4	-8.5%
Operating Margin	8.1%	10.3%		7.7%	10.8%	
EBITDA	40.0	38.2	4.7%	10.7	11.0	-2.0%
EBITDA Margin	10.0%	12.1%		9.6%	12.5%	



Operations generating nearly 40% of consolidated revenues in 2011



MEXICO



- ✓ Among the Top 10 IT systems integrators in the country
- ✓ More than 100 customers from various industries

(US\$ million)	FY11	FY10	Var %	4Q11	4Q10	Var %
Revenues	132.4	73.1	81.1%	37.5	35.5	5.6%
EBIT Operating Margin	13.5 10.2%	8.3 11.4%	61.7%	4.7 12.4%	4.7 13.2%	-0.5%
EBITDA EBITDA Margin	16.7 12.6%	9.4 12.9%	76.7%	5.6 15.0%	5.3 14.9%	6.8%



Expected revenues of US\$ 120 million for 2012



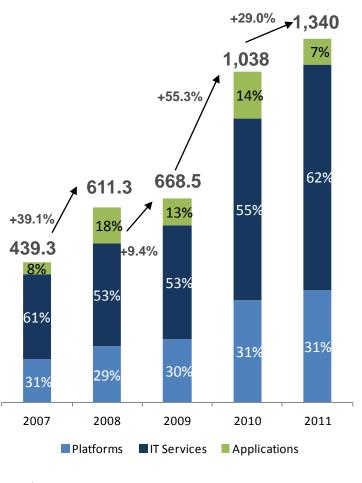
- ✓ SONDA's services cover other six Latin American countries, grouped in a region called OPLA: Argentina, Colombia, Costa Rica, Ecuador, Peru and Uruguay
- ✓ In this region, IT industry grows at higher rates than Latin America in average

(US\$ million)	FY11	FY10	Var %	4Q11	4Q10	Var %
Revenues	120.8	84.5	42.9%	45.1	25.5	77.1%
EBIT	6.6	4.4	51.6%	2.4	1.1	108.4%
Operating Margin	5.5%	5.2%		5.3%	4.5%	
EBITDA	11.1	7.7	44.4%	3.7	2.0	90.5%
EBITDA Margin	9.2%	9.1%		8.2%	7.7%	

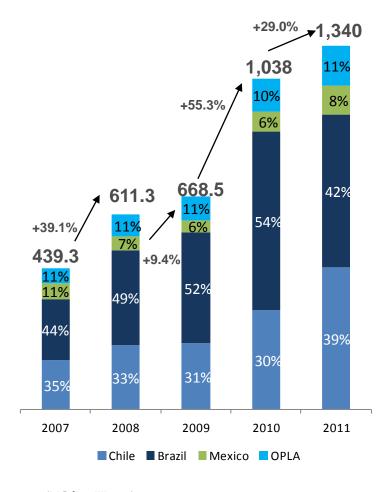
Revenues reaching over US\$120 million in 2011

New contracts supporting a solid revenue base

Growth in new contracts



New deals breakdown by region



(US\$ millions)

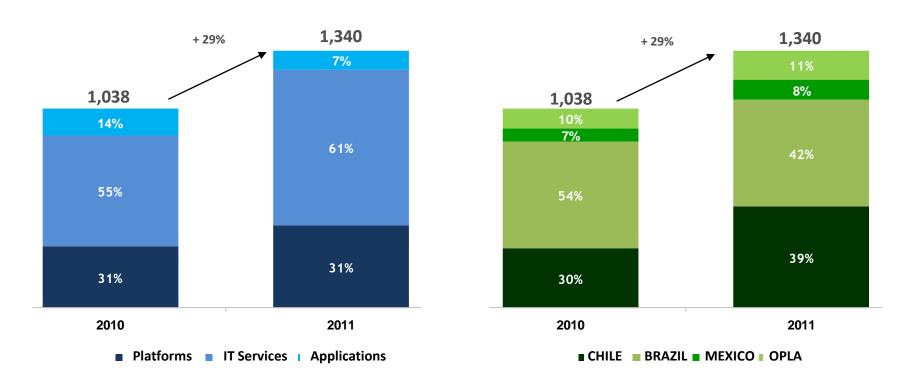
(US\$ millions)

New contracts supporting a solid revenue base





New deals breakdown by region



(US\$ million)

Financial statements



(US\$ Millions)

		Dec-11	Dec-10	Var.
\rightarrow	Assets Total Current Assets	1,117.3 529.0	976.5 503.1	14.4% 5.2%
	Intangibles Assets and Goodwill	325.7	294.8	10.5%
	Other Assets	102.8	58.1	76.9%
	Liabilities	517.2	408.5	26.6%
	Current Liabilities	328.2	237.8	38.0%
	Other Liabilities, Non-Current	21.0	27.4	-23.3%
\rightarrow	Total Liabilities and Equity	1,117.3	976.5	14.4%

- Solid financial position with adequate cash availability
- Low debt level with a financial leverage of 0.86 times
- EBITDA-to-financial-expenses ratio of 6.53 times
- Return on equity: 11.7%

The 2010-2012 Investment Plan





Investment Plan 2010-2012

Total investment for US\$500 million to finance:

- Implementation of new systems integration projects in Latin America
- Strengthening the positioning in Brazil, expanding territorial coverage and taking advantage of the new cycle of economic expansion
- New acquisitions in Brazil, Mexico, Colombia and other countries with potential
- Development of high value-added business lines throughout the region



- Seven new companies acquired
- New headquarters in Brazil
- New datacenters construction
- Enterprise Cloud Computing
- Panama's Implementation Project

2010-2012 acquisitions strengthen SONDA's competitive position in Latam





New infrastructure in Brazil



New headquarters

Alphaville - SP



New building of 17,000 m² in total surface

New datacenter infrastructure



Latest technology

- ✓ Two new datacenters in Brazil and Chile, adding 2,200 squared meters in capacity
- ✓ Both projects with ANSI/TIA-942 TIER III certifications, guaranteeing high levels of security
- ✓ Operating since 2Q11 in Brazil and starting operations on 1H12 in Chile







Innovative solutions



\Rightarrow

Cloud Computing Initiative

- ✓ Qumulos, the first Enterprise Cloud in Latin America focused on medium to large sized companies
- √ Regional coverage
 - √ First vBlock in Latin America, among the first in the world
 - ✓ Currently operating in Chile, soon in Brazil, Mexico by 4Q11
 - ✓ Local Cloud Infrastructure in all the 9 countries where SONDA has direct presence, to become the most geographically comprehensive provider throughout the region
- ✓ World class infrastructure : vBlock, from Vmware, Cisco y EMC. Strong regional partnership with vendors
- ✓ First in the world to implement Vmware's Cloud Portal for Service Providers, vCloud Director, on top of a vBlock
- ✓ First and only Latin American company on VMWare's "World's Top 30" Cloud Providers Steering Committee

IDC Projections:

The cloud market is expected to grow 5 times faster than the traditional IT market

In 2010 total investment in cloud technology reached US\$ 29 billion. In 2014, US\$ 55 billion are expected





- $oldsymbol{1}$ Favorable outlook for the IT industry in Latin America
- 2 Continue execution of the \$500 million investment plan
- $\bf 3$ New acquisitions create synergy and margin improvement opportunities
- 4 Extended customer base fosters cross-selling opportunities
- $\mathbf{5}$ Pipeline of new business opportunities allow to maintain growth rates in the future
- 6 Strong positioning in the IT Services market in Brazil
- 7 Increase in new business with regional accounts
- 8 Main focus in comprehensive solutions based on IT Outsourcing
- 9 Consolidation as the IT Services leader provider in Latin America



Tel (56-2) 657 50 00 Teatinos 500 Santiago, CHILE www.SONDA.com SONDA