Corporate Presentation

Southern Cone / Andean CEO Conference May, 2012





Largest Latin American IT Services provider and an undisputed leader in systems integration, support and IT Outsourcing

Independent service provider

with world-class credentials and quality certifications

Business model is based on developing long term relationships,

closeness and contact with customers, through its more than 8,000 IT professionals

Company overview

Highly diversified customer base

by geography and industry

Positive financial results

Investment plan for US\$ 500 million as a consequence of a increase in high value-added revenues strength of recurring revenues and a successful regional expansion

intended to continue consolidating SONDA regional leading position in Latin America

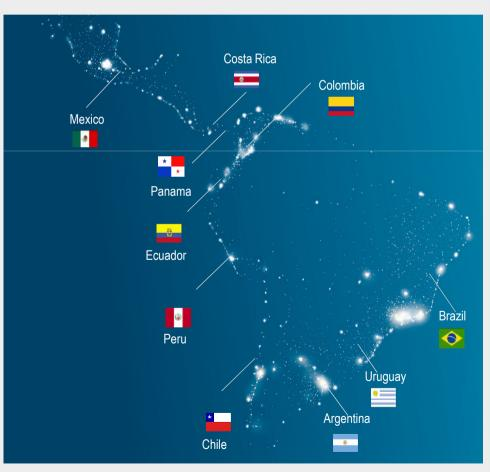




 ✓ Founded in Chile in 1974, SONDA has more than **37 years of** experience

✓ Present in **10 countries** in the region, with **+1,000 cities** under coverage

✓ Over **12,500 employees** in the region out of which more than **5,500 are based in Brazil**

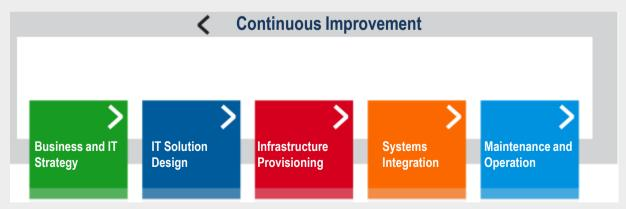


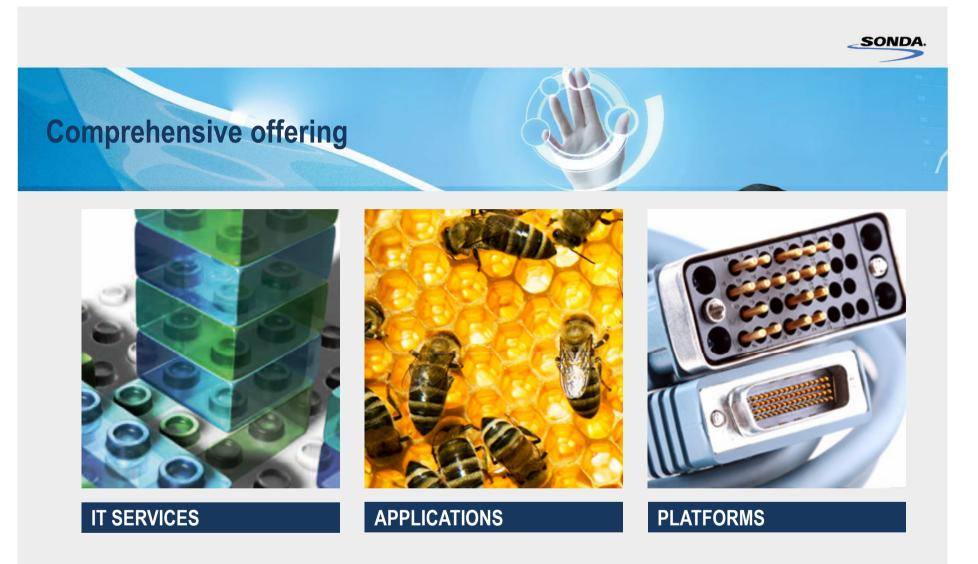


✓ Comprehensive IT offerings

We are a comprehensive provider of IT solutions with a vast experience in offering services for resolving from the simplest needs through to the most complex, with a business focus aligned to our clients' strategies.

✓ IT Adoption Lifecycle





✓ Solving business problems and needs through solutions based on Information Technology.

✓ Comprehensive offering ranging from the delivery of infrastructure and support services to large-scale and complex systems integration projects and full IT outsourcing.

Strong customer base

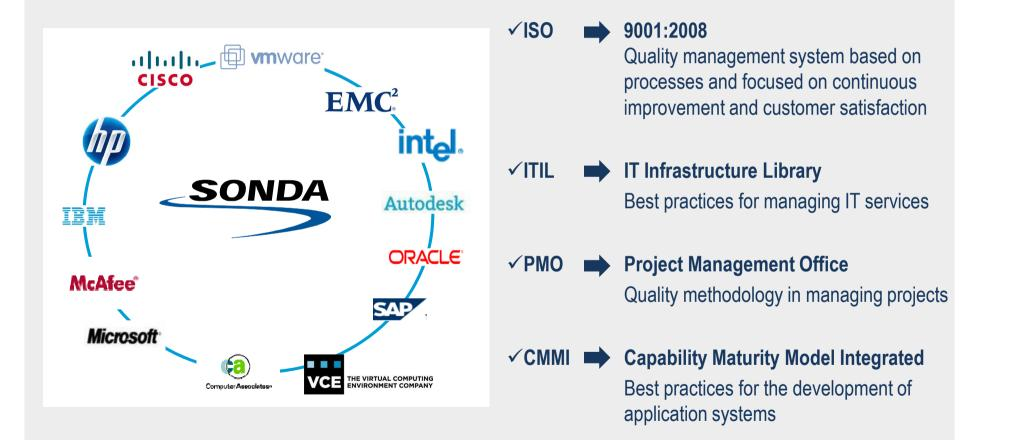


✓ Our customers are leading companies in their industries


✓ More than 5,000
 clients throughout
 Latin America

8

Alliances with world class vendors







✓ Retirement Fund Management Solution A replicable business model

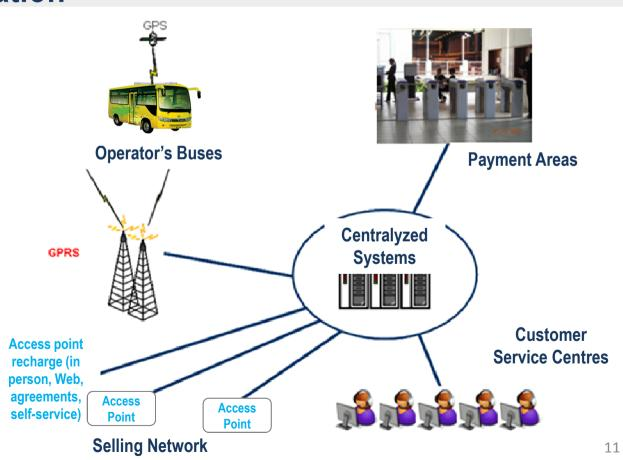






✓ Public Transportation Payment Solution -Panama

A major IT Outsourcing contract





✓ Coverage and support for Business Apps

Largest Service Desk in Latam

- 45,000 IT users
- 1,000,000 Service
 Desk Calls
- 24x7x365Operation Support





SONDA.







✓ Global support for an industry leader America, Europe and Australia

- Relationship management with customers and suppliers of Embraer
- Remote support for users in Brazil, 40,00
 United States, France and Australia
- On site support covering more than
 11,000 hardware and software items
- 40,000 Service Desk Calls
- +11,000 Hardware / Software on site support
 - 1,200 Field Services events

SONDA





✓ Reducing costs by intensive use of IT Services

SAP Outsourcing Services



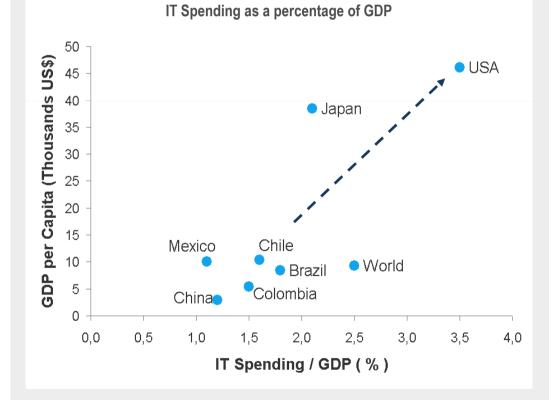




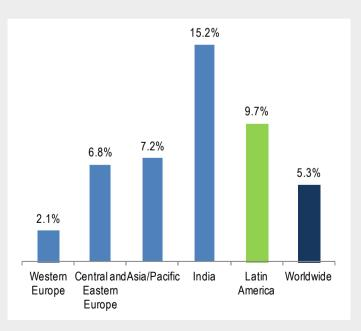




Latin America, still behind in IT adoption



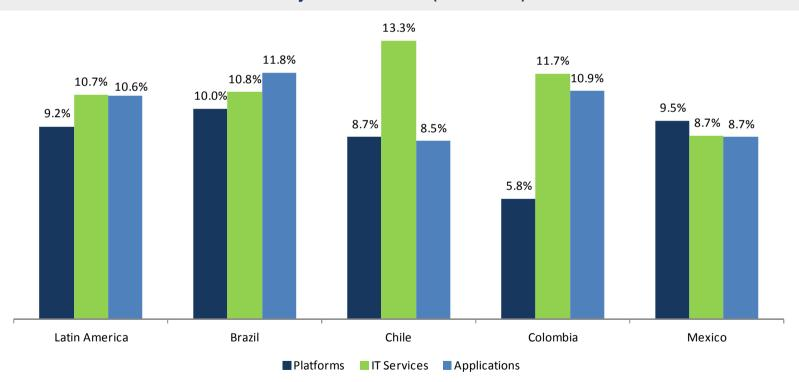
There is a significant gap in the IT -Investment as a percentage of GDP between developed and emerging economies



Favorable outlook for IT industry in Latin America



Favorable outlook for IT industry in Latin America

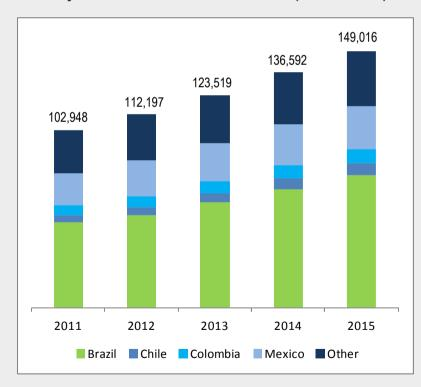


Projected CAGR % (2010-2015)

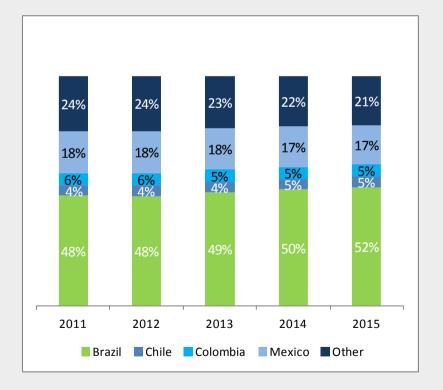
Source: IDC 18

Favorable outlook for IT industry in Latin America

Projected Annual Investment in IT (US\$ million)



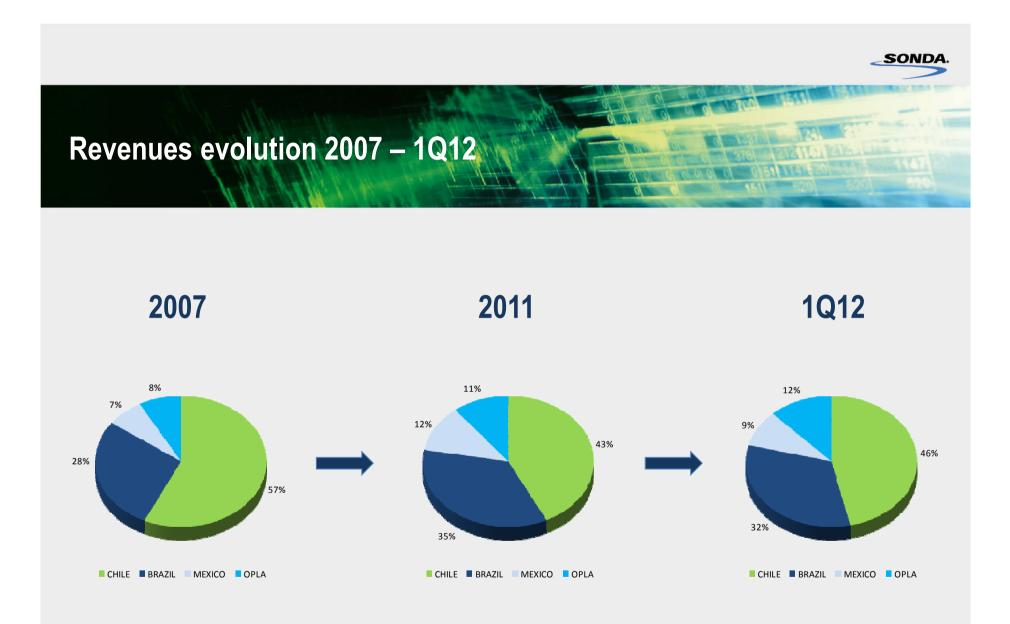
Breakdown by Country

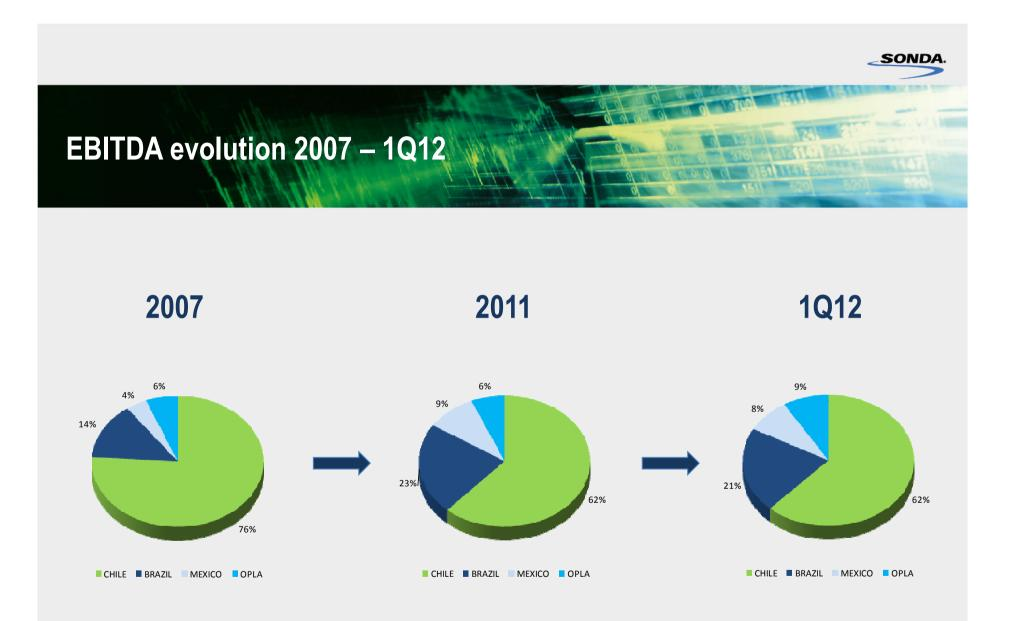


Solid Financial Performance Balanced growth and consistent cash-flow generation ONDA

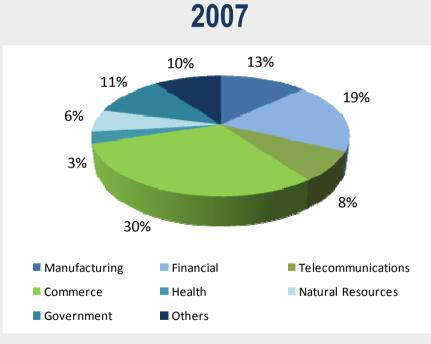


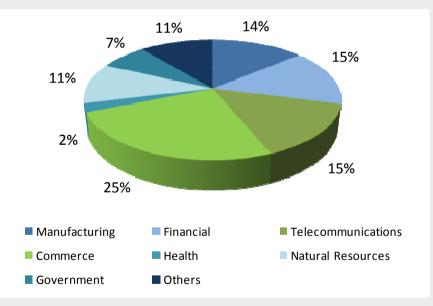






Revenues breakdown by industry





FY10 – FY11 / 1Q11 – 1Q12 Consolidated Results

US\$ million	FY11	FY10	Var (%)	1Q12	1Q11	Var (%)
Revenues	1,141.8	858.0	33.1%	315.9	260.6	21.2%
EBIT	132.8	111.9	18.7%	38.8	33.6	15.3%
Operating Margin	11.6%	13.0%		12.3%	12.9%	
EBITDA	176.5	148.3	19.1%	54.0	43.5	24.2%
EBITDA Margin	15.5%	17.3%		17.1%	16.7%	
Net Income	78.2	64.6	21.1%	25.1	24.6	2.1%
Net Margin	6.9%	7.5%		7.9%	9.4%	



Revenues 1Q11 – 1Q12

enues 1011 – 1012



 \star

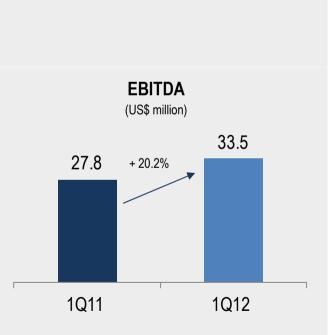
Market leader with over US\$ 487 million in revenues for 2011 and US\$ 147 million for 1Q12

US\$ million	FY11	FY10	Var (%)	1Q12	1Q11	Var (%)
Revenues	487.2	383.9	26.9%	146.9	104.8	40.2%
EBIT	80.3	66.5	20.7%	25.2	21.3	18.3%
Operating Margin	16.5%	17.3%		17.1%	20.3%	
EBITDA	108.8	93.0	17.0%	33.5	27.8	20.2%
EBITDA Margin	22.3%	24.2%		22.8%	26.6%	

✓ Extensive background in the development of complex IT projects for the modernization of both public institutions and private sector

Chile

 \checkmark Prestige earned for decades, characterized by a deep service culture



0

Operations generating nearly 40% of consolidated revenues in 2011 and 30% in 1Q12

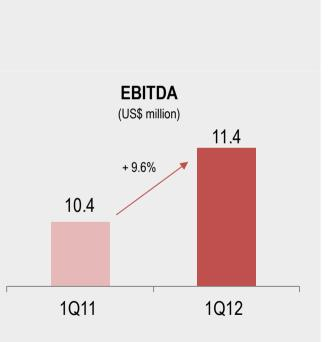
US\$ million	FY11	FY10	Var (%)	1Q12	1Q11	Var (%)
Revenues	401.4	316.5	26.8%	102.7	96.6	6.3%
EBIT	32.5	32.7	-0.7%	8.5	8.7	-1.8%
Operating Margin	8.1%	10.3%		8.3%	9.0%	
EBITDA	40.0	38.2	4.7%	11.4	10.4	9.6%
EBITDA Margin	10.0%	12.1%		11.1%	10.7%	

✓ Major player in Brazil with deep market knowledge

✓ Broad portfolio of blue-chip clients

Brazil

 \checkmark Extensive service network with national coverage



۹



Expected revenues of US\$ 120 million for 2012 with significant improvement in margins

US\$ million	FY11	FY10	Var (%)	1Q12	1Q11	Var (%)
Revenues	132.4	73.1	81.1%	28.4	33.7	-15.7%
EBIT	13.5	8.3	61.7%	3.5	2.7	29.6%
Operating Margin	10.2%	11.4%		12.5%	8.1%	
EBITDA	16.7	9.4	76.7%	4.5	3.5	30.4%
EBITDA Margin	12.6%	12.9%		16.0%	10.4%	

 \checkmark Among the Top 10 IT systems integrators in the country

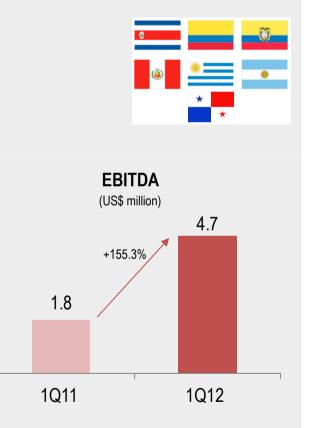
✓ More than 100 customers from various industries





US\$ million	FY11	FY10	Var (%)	1Q12	1Q11	Var (%)
Revenues	120.8	84.5	42.9%	38.0	25.7	47.9%
EBIT	6.6	4.4	51.6%	1.5	0.9	62.7%
Operating Margin	5.5%	5.2%		4.0%	3.6%	
EBITDA	11.1	7.7	44.4%	4.7	1.8	155.3%
EBITDA Margin	9.2%	9.1%		12.3%	7.1%	

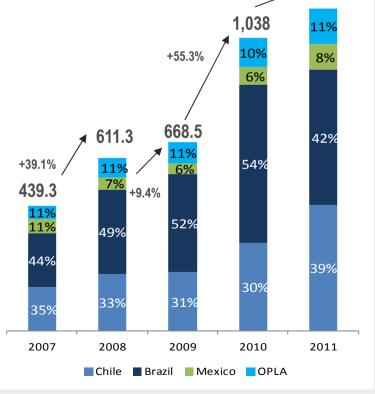
 SONDA's services cover other seven Latin American countries, grouped in a region called OPLA: Argentina, Colombia, Costa Rica, Ecuador, Panama, Peru and Uruguay
 In this region, IT industry grows at higher rates than Latin America in average





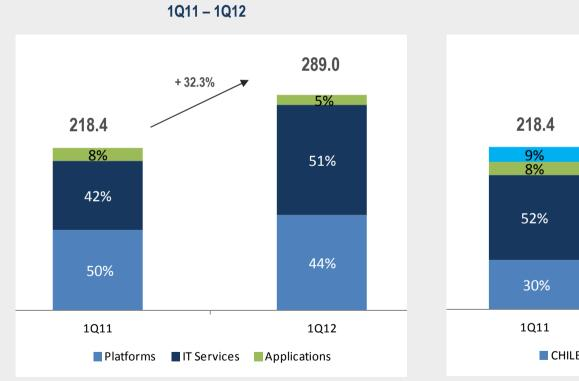






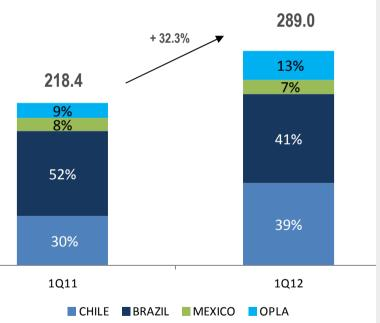
(US\$ million)





Growth in new contracts





Financial Statements

(US\$ million)	Mar-12	Dec-11	Var.%
Assets	1,268.1	1,190.1	6.6%
Current Assets	586.3	563.5	4.1%
Cash and Cash Equivalents	91.6	67.6	35.6%
Other Assets, Current	494.7	495.9	-0.2%
Property, Plant and Equipment, Net	170.3	163.0	4.5%
Intangibles Assets and Goodwill	392.2	346.9	13.1%
Other Assets	112.3	109.5	2.6%
Liabilities	627.6	550.9	13.9%
Current Liabilities	399.0	349.6	14.1%
Liabilities, Non-Current	228.6	201.3	13.6%
Total Shareholders' Equity Attributable to Owners of the Company	629.3	629.0	0.0%
Minority Interest	11.1	10.2	9.0%
Total Liabilities and Shareholders' Equity	1,268.1	1,190.1	6.6%

Investment Plan 2010-2012

SONDA



Investment Plan 2010 - 2012

Total investment for **US\$500** million to finance:

- Implementation of new systems integration projects in Latin America
- Strengthening the positioning in Brazil, expanding territorial coverage and taking advantage of the new cycle of economic expansion
- New acquisitions in Brazil, Mexico, Colombia and other countries with potential
- Development of high value-added business lines throughout the region

- Eight new companies acquired
- New headquarters in Brazil
- New datacenters construction
- Enterprise Cloud Computing
- Panama's Implementation Project

Investment Plan 2010 - 2012



36

SONDA



New Datacenter Infrastructure

Latest technology:

 Two new datacenters in Brazil and Chile, adding 2,200 squared meters in capacity

- Both projects with ANSI/TIA-942 TIER III certifications, guaranteeing high levels of security
- Operating since 2Q11 in Brazil and starting operations on 1H12 in Chile

Innovative Solutions – Cloud Computing Initiative

- Qumulos, the first Enterprise Cloud in Latin America focused on medium to large sized companies
- Regional coverage
 - First vBlock in Latin America, among the first in the world
 - Currently operating in Chile, soon in Brazil, Mexico by 4Q11
 - Local Cloud Infrastructure in all the 9 countries where SONDA has direct presence, to become the most geographically comprehensive provider throughout the region
- World class infrastructure : vBlock, from Vmware, Cisco y EMC. Strong regional partnership with vendors
- First in the world to implement Vmware's Cloud Portal for Service Providers, vCloud Director, on top of a vBlock
- First and only Latin American company on VMWare's "World's Top 30" Cloud Providers Steering Committee

IDC Projections:

- The cloud market is expected to grow 5 times faster than the traditional IT market
- In 2010 total investment in cloud technology reached US\$ 29 billion. In 2014, US\$ 55 billion are expected



- 1 Favorable outlook for the IT industry in Latin America
- 2 Execution of the US\$500 million investment plan
- 3 New acquisitions create synergy and margin improvement opportunities
- 4 Extended customer base fosters cross-selling opportunities
- 5 Pipeline of new business opportunities allow to maintain growth rates in the future
- 6 Strong positioning in the IT services market in Brazil
- 7 Increase in new business with regional accounts
- 8 Main focus in comprehensive solutions based on IT outsourcing
- 9 Consolidation as the IT services leader provider in Latin America

