Panamá México Brasil Chile Perú Argentina Ecuador (Irugua) olombia Costa Dica





AGOSTO 8, 2013

Overview

IT Industry in LATAM

SONDA

III III III III

THE OWNER WITH

Company Highlights

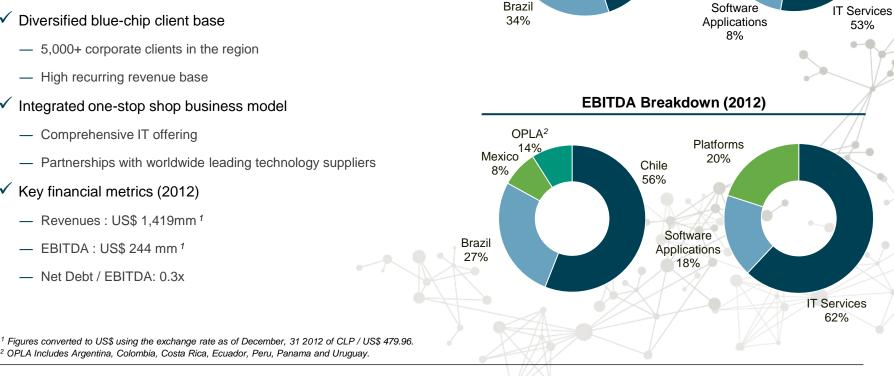
Financial Review

Overview

- SONDA is the leading Latin American-owned IT services provider
- ✓ Founded in 1974 and headquartered in Santiago, Chile
- ✓ Presence in 10 countries in the region with main operations in Chile, Brazil and Mexico
 - 13,000+ employees regionally and over 5,500 in Brazil
 - Ability to deliver services in over 1,000 cities
- Diversified blue-chip client base \checkmark
 - 5,000+ corporate clients in the region
 - High recurring revenue base
- Integrated one-stop shop business model \checkmark
 - Comprehensive IT offering
 - Partnerships with worldwide leading technology suppliers

² OPLA Includes Argentina, Colombia, Costa Rica, Ecuador, Peru, Panama and Uruguay.

- ✓ Key financial metrics (2012)
 - Revenues : US\$ 1,419mm¹
 - EBITDA : US\$ 244 mm¹
 - Net Debt / EBITDA: 0.3x



Revenue Breakdown (2012)

Platforms

39%

Chile

45%

OPLA²

13%

Mexico

9%

Successful Growth History



Foundation (1974 – 1983)



✓ Foundation (1974)

- ✓ Joint Venture with Digital Equipment Corp.
- ✓ First full outsourcing services contract
- ✓ Applications for pension funds
- Applications for health insurance providers
- Banking industry applications
- ✓ First large systems integration project
- ✓ Launching of our first ERP



International Expansion (1984 – 2005)



- ✓ Peru (1984) and Argentina (1986)
- Ecuador (1990) and Uruguay (1994)
- Traffic lights control system in Santiago and São Paulo
- Solutions for pensions funds in Argentina and Peru
- Banking projects in Indonesia, Thailand and Taiwan
- Colombia (2000)
- Mobile telephony projects in Brazil, Argentina and Paraguay
- Brazil (2002), Costa Rica (2003) and Mexico (2004)
- New Chilean identification system (Chilean Civil Registry)

Regional Consolidation (2006 →)

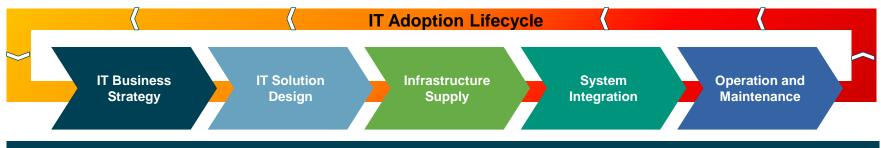
🗸 IPO (2006)

- Payment solution for Santiago's public transportation system (Transantiago)
- Livestock traceability (Uruguay and Colombia)
- Web -based solution for government procurement (Chile, Colombia, Argentina, Panama)
- Acquisitions (2006-2009): Qualita in Mexico, Procwork in Brazil and Red Colombia in Colombia

- Acquisitions (2010): Softeam, Telsinc and Kaizen in Brazil, NextiraOne in Mexico and Ceitech in Argentina
- Corporate Cloud Computing
- ✓ Acquisition of Quintec in Chile (2011)
- Payment solution for Ciudad de Panama's public transportation system (Metrobus)
- New Headquarter and Datacenter in Brazil
 Acquisitions (2012): Pars and Elucid in Brazil
 - (2013): Opening of new TIER III Certified -Mega Datacenter in Chile



SONDA has a strong focus in solving customers' business needs...



...through a wide range of solutions based on Information Technology

IT Services



- IT outsourcing
- Projects and systems integration
- ✓ Datacenter
- Cloud computing services
- ✓ IT infrastructure support

✓ Managed services

Software Applications



- Horizontal solutions
- Industry specific applications
- Application outsourcing
- ✓ Application management
- Implementation and support

Platforms



Provision of infrastructureValue solutions

Overview

•

IT Industry in LATAM

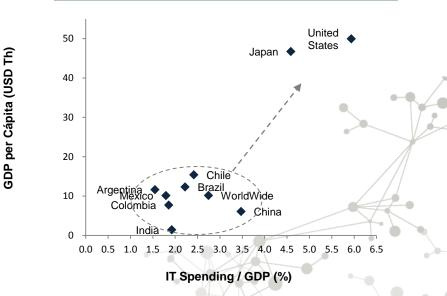
Company Highlights

Financial Review



- In Latin America, IT spending as a percentage of GDP is between 1.5% and 2.4%
- In developed economies, IT spending as a percentage of GDP is over 3% and can reach to 6%
- The gap between the two markets has been reduced in recent years, due to higher IT spending growth in Latin America
- In countries like Chile and Brazil, IT spending as a percentage of GDP is over 2%





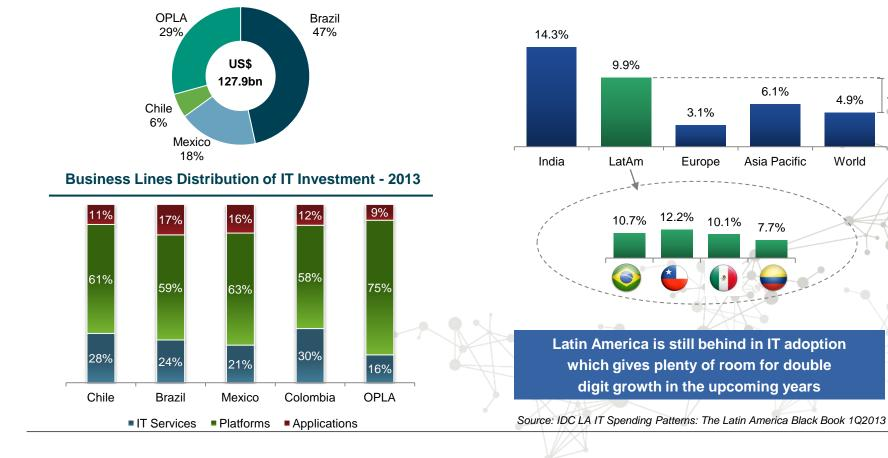
Source: IDC LA IT Spending Patterns: The Latin America Black Book 1Q2013



Latin America, one of the fastest growing regions in the world

Distribution of IT Investment - 2013

IT spending in LatAm is expected to grow at twice the rate than of the world between 2012–2015



IT Spending CAGR '12-'15

~2.0x



Favorable Outlook for IT Industry in Latin America

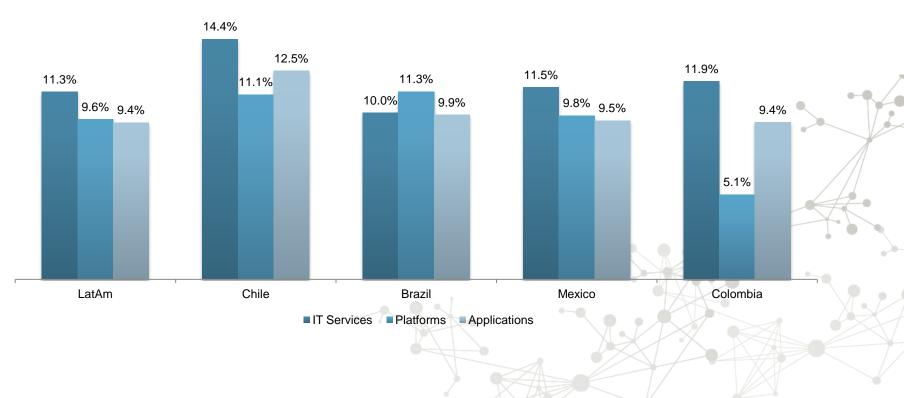
	9.9%	CAGR (2012-2015)	T INDUSTRY IN LATA	۸M
10.2 % CAGR (2012- 2015) IN STRATEGIC MARKETS	10.7 % BRAZIL CAGR 2012-2015	12.2 % CHILE CAGR 2012-2015	10.1 % MEXICO CAGR 2012-2015	7.7% COLOMBIA CAGR 2012-2015
	11.3	% CAGR (2012-201	5) IT SERVICES IN L	ATAM



Favorable Outlook for IT Industry in Latin America



Projected CAGR % (2012-2015)



Source: IDC LA IT Spending Patterns: The Latin America Black Book 1Q2013

Overview

IT Industry in LATAM

Company Highlights

Financial Review



Company Highlights





1 Leading Latin-American IT Services Company



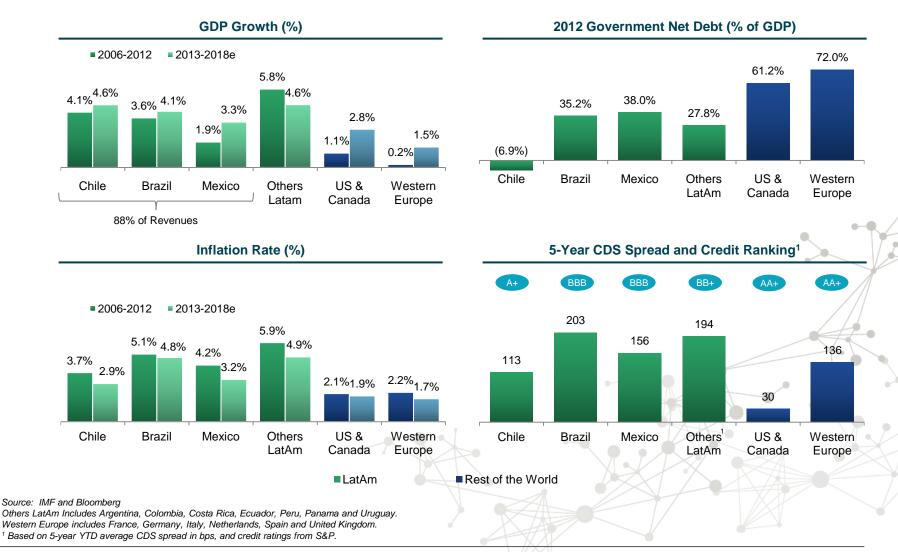
SONDA is the largest Latin American-owned IT services provider



- ✓ The one-stop shop for IT Services in Latin America
 - Integrated solutions servicing clients at all stages of the IT adoption lifecycle
- Long-standing presence in the region, focusing on long-term relationships with corporate clients
- Presence in 10 countries and over 1,000 cities under coverage
 - 4th largest provider of IT services in Latin America behind main global players
 - Local competitors generally lack pan-regional presence
- Strong positioning in Chile and increasing share in the rest of the region, particularly in Brazil
 - Leader in Chile with ~22% market share in IT Services
 - Integrated regional services network, strongly position SONDA to take advantage of the expansion of the Latin American IT market
- Further consolidation in the region by acquiring and successfully integrating new acquisitions

Presence in a Growing and Underpenetrated Market

SONDA Operates in a Region with Strong Growth and Low Risk

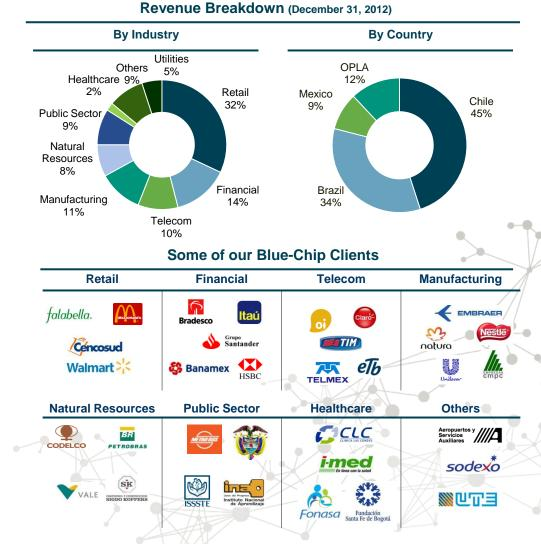


SONDA

Diversified Blue-Chip Customer Base

Basis for a Solid and Stable Revenue Stream



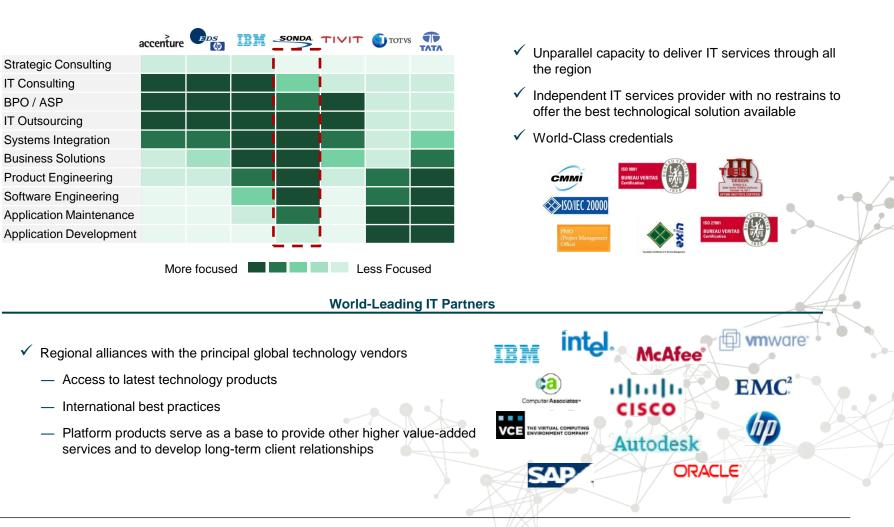


Client focus on blue-chip companies

- Large and medium size companies
- Regional clients
- ✓ Long term relationship with clients
 - Multiple contracts with clients that average 3 years
 - Significant cross-selling
 - ~2/3 of revenues derived from multi-year contracts and recurring revenue
 - Most of solutions have countercyclical characteristics
- ✓ Client, industry and geographic diversification
 - More than 5,000 clients throughout the region
 - 10 largest clients: Less than 23% of revenue¹
 - No contracted service represents more than ~4.0% of revenue¹
 - No significant industry concentration
 - Balanced geographical revenue mix, with exposure to all sizeable economies in LatAm
- Steady growth in new contracts signed

4 Integrated One-Stop Shop Business Model

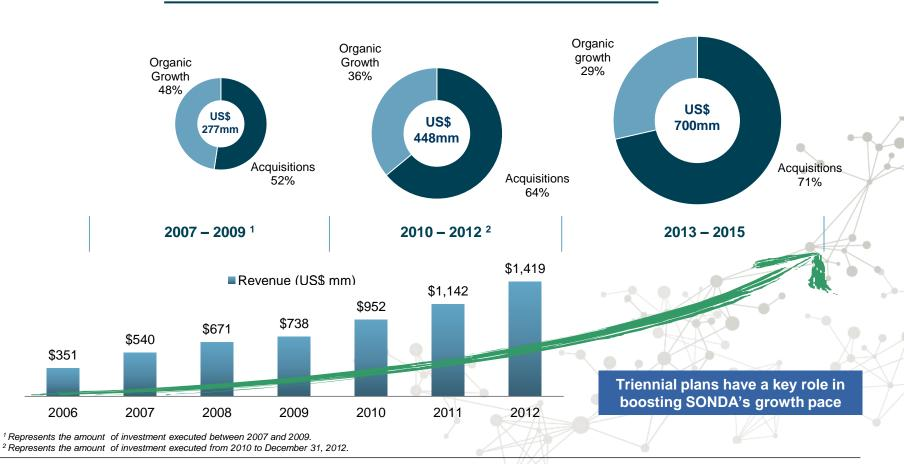




Wide Range of Products and Services offered with a World Class Category



Since 2007, SONDA has invested over US\$303 mm in Capex for organic growth and US\$413 mm in acquisitions



Sonda's Triennial Investment Plans





- ✓ Clear strategic rationale of increasing client base and enhancing IT offering
- ✓ Wide knowledge of the IT market and successful experience in acquiring and integrating IT companies
 - 30+ companies or businesses acquired since 1974, including 10 for \$413mm since IPO in 2006

Acquisitions Since IPO

Year	Target	Country	Focus / Rationale	EV/Sales
2007	PROCWORK	Brazil	Establish solid footprint in BrazilBecome a relevant regional SAP integrator	0.9 x
2008	Øred	Colombia	Establish solid footprint in ColombiaBoost IT services	
	Celuborator Services	Brazil	 Strengthen position in Brazil Expand offerings of virtualization, communication and cloud computing services 	0.6 x
	🌾 KAIZEN	Brazil	Expand offerings of virtualization, communication and cloud computing services	0.4 x
2010	nextira0ne®	Mexico	 Strengthen position in Mexico Expand offerings of virtualization, communication and cloud computing services 	n.a
_	SOFTEAM	Brazil	Enhance offerings of fiscal solutions	0.9 x
	СЕГТЕСН	Argentina	 Increase presence in Argentina in IT infrastructure support Enhance geographic coverage 	0.4 x
2011	QUINTEC	Pan-regional	 Strengthen position in Chile and Colombia Complement current offering Boost access to a growing regional retail industry 	0.7 x
2012	AFF	Brazil	Strengthen solutions offering for engineering and design industry in LatAm	0.7 x
	elucid	Brazil	Enhance regional offering of solutions for the utilities industry	1.1 x

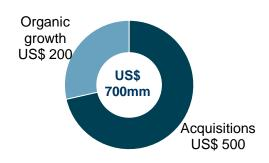




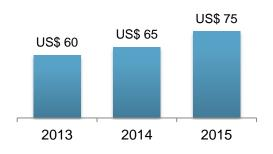
2013 -2015 Triennial Investment Plan of US\$ 700 million

To continue developing SONDA's strategy of profitable growth, while maintaining a solid and stable financial position and taking advantage of growth opportunities in the IT industry in the region

2013-2015 Capex Breakdown



2013-2015 Organic Capex



Organic Growth

- ✓ Focus in medium and large size companies with a wide multi-brand offering approach
- ✓ Implement new Integration and IT Outsourcing solutions
- ✓ Boost services with high value-added
- ✓ Target high growth IT spending industries in the region
- Increase wallet-share with strategic clients with high IT spending

Inorganic Growth

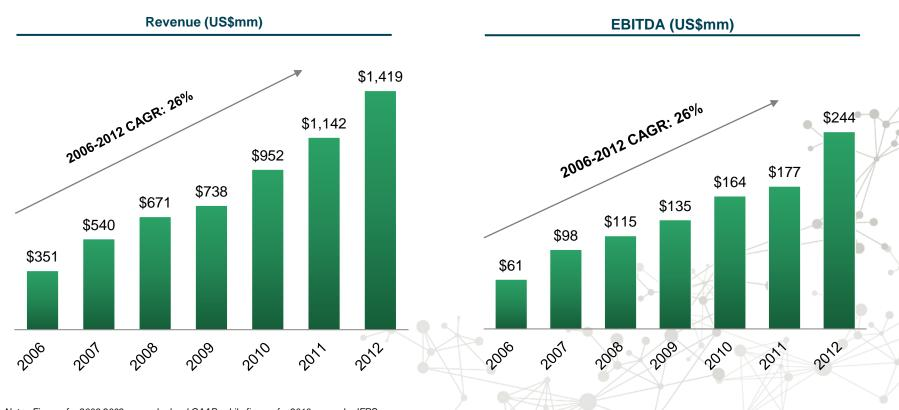
- ✓ Focus in LatAm with emphasis in Brazil, Mexico and Colombia, and opportunistic approach in other regions
 - Enhance the client base, strengthen offerings and accelerate business growth
 - Wide knowledge of the IT market and successful experience in acquiring and integrating IT companies

Solid Track Record of Financial Performance



Solid growth on the back of stable margins ...

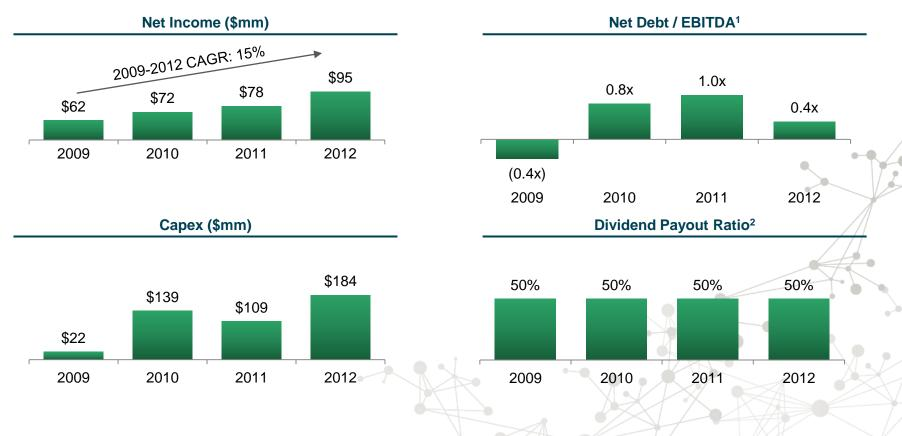
- ✓ SONDA has been profitable every year since its foundation in 1974
- ✓ The Company has been able to maintain strong growth throughout the years



Note: Figures for 2006-2009 are under local GAAP, while figures for 2010 are under IFRS. Financial data translated to US\$ using the end of period exchange rates (CLP/ US\$) of: 532.35 for 2006, 496.89 for 2007, 636.45 for 2008, 507.10 for 2009, 468.01 for 2010, 519.20 for 2011, 479.96 for 2012



...coupled with profitability, low leverage and steady dividend payout ratio



Note: Financial data translated to US\$ using the end of period exchange rates (CLP/ US\$) of: 507.10 for 2009, 468.01 for 2010, 519.20 for 2011, 479.96 for 2012.

¹ Cash and cash equivalents for the calculation of Net Debt to EBITDA do not include short term investments.

² SONDA's dividend policy since 2009 has been based on a 50% payout ratio. Dividends are actually paid in 2 semi-annual installments.

Experienced Management Team Backed by a Strong Board with Solid Corporate Governance



High Standards of Corporate Governance

- ✓ 3 Independent Directors out of a board of 9 members
- Entire board is elected every three years; cumulative voting is permitted for the election of directors
- V Directors Committee with majority of independent directors for intercompany, audit, executive compensation matters and related party transactions
- Executive Committee composed of board members and senior executives to support the management in strategic planning, investment plans, business analysis, customer satisfaction, quality, human resources and marketing activities

Name	Position	Ye: Sonda	ars at Industry	- Education
Raúl Vejar *	General Manager and COC		30	Electronic Engineer
Rafael Osorio *	CFO	31	31	Industrial Engineer
Rodrigo Peña	Planning and IR Officer	9	20	MBA, Civil Engineer
José Orlandini	Service Division Manager	27	30	Electrical Engineer
Alberto Merino	Commercial Development Manager	24	24	Electrical Engineer
Sergio Rademacher	Cloud & Datacenter Regional Manager	2	14	Industrial Engineer
Guido Camacho	CEO SONDA Mexico	6	35	Electronic Engineer
Carlos Testolini	CEO SONDA Brazil	5	31	Systems Analyst
* Marahara of t	ha Exacutiva Committaa			

Management

Board of Directors

Name	Selected Background		
Mario Pavón * (Chairman)	Chairman of the Board of Quintec Director of I-Med, other SONDA affiliates and non-profit org.		
Pablo Navarro (Vice President) *	Director of Banco Internacional and several companies in the fishing industry		
Christian Samsing	Director of Banco Internacional Former CEO of Corpbanca		
J. Antonio Guzmán **	Chairman of Cementos Polpaico, Clinica Indisa, Scotiabank, Former Minister of Education		
Fabio Valdés **	Former director of several healthcare companies Former CEO Cruz Blanca		
Jose Concha **	Former CEO of Banco Nova, Banco Conosur, Bancard and Falabella		
Jaime Pacheco	Held various executive positions at Oracle Chile from 1997 to 2009		
Luiz C. Felippe	Founder of Grupo Procwork in Brazil (acquired by SONDA)		

* Members of the Executive Committee

** Members of the Directors Committee

Members of the Directors Committee

Overview

IT Industry in LATAM

SONDA

1

III III III III

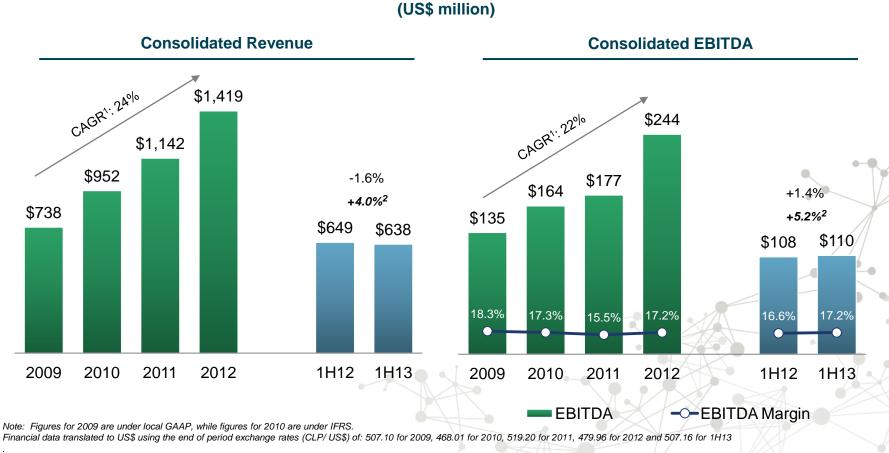
Company Highlights

Financial Review

Revenue and EBITDA



Consolidated revenue has grown 24% from 2009 to 2012, which has been accompanied by a growth of 22% in EBITDA



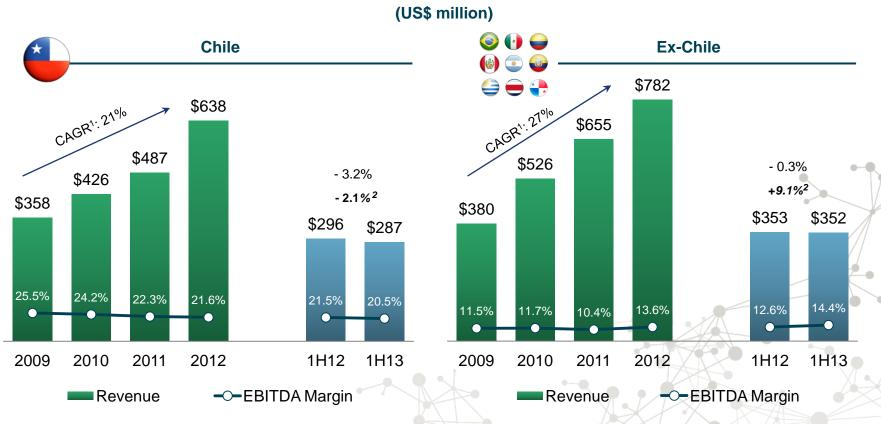
¹ CAGR from 2009 to 2012.

² Revenue and EBITDA growth excluding currency conversion effects.

Revenue and EBITDA

SONDA

Ex-Chile operations annual revenue growth rates over 25% with increasing EBITDA margins which drives consolidated growth and stabilization of margins...



Note: Figures for 2009 are under local GAAP, while figures for 2010 are under IFRS.

Financial data translated to US\$ using the end of period exchange rates (CLP/ US\$) of: 507.10 for 2009, 468.01 for 2010, 519.20 for 2011, 479.96 for 2012 and 507.16 for 1H13

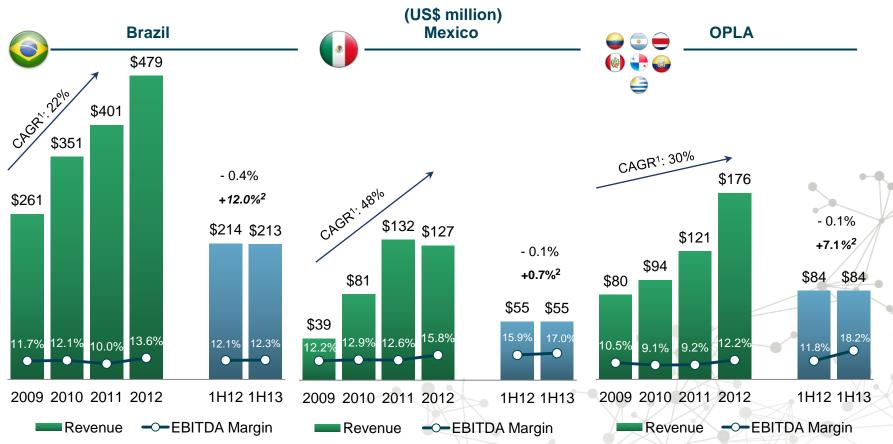
¹ CAGR from 2009 to 2012.

² Revenue and EBITDA growth excluding currency conversion effects.

Revenue and EBITDA

SONDA

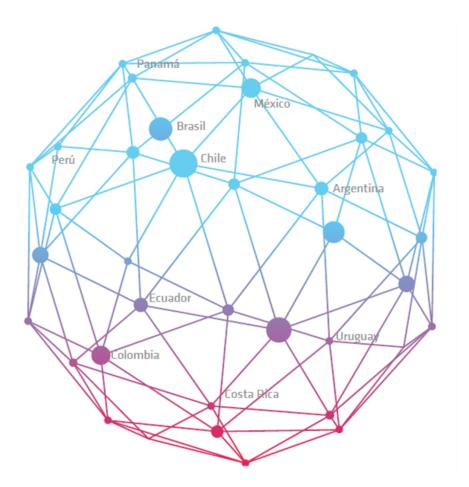




Note: Financial data translated to US\$ using the end of period exchange rates (CLP/ US\$) of: 507.10 for 2009, 468.01 for 2010, 519.20 for 2011, 479.96 for 2012 and 507.16 for 1H13

¹ CAGR from 2009 to 2012.

² Revenue and EBITDA growth excluding currency conversion effects.





Phone (56-2) 2 657 50 00

Teatinos 500,

Santiago, CHILE

www.SONDA.com