



OVERVIEW



DVERVIEW

SONDA IS THE LEADING LATIN AMERICAN-OWNED IT SERVICES PROVIDER

Founded in 1974 and headquartered in Santiago, Chile

Presence in 10 countries in the region with main operations in Chile, Brazil and Mexico

- Revenues derived from multi-year contracts and recurring revenue
- Most of solutions have countercyclical characteristics

Diversified blue-chip client base

- Revenues derived from multi-year contracts and recurring revenue
- Most of solutions have countercyclical characteristics

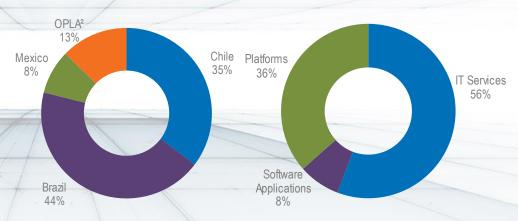
Integrated one-stop shop business model

- Comprehensive IT offering
- Partnerships with worldwide leading technology suppliers

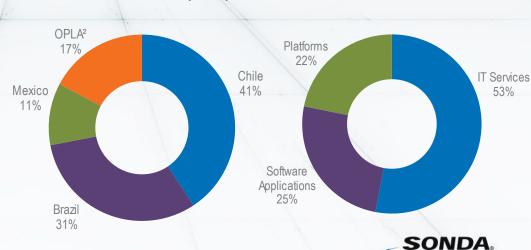
Key financial metrics (2014)

- Revenues: US\$ 1,447.8 mm⁻¹
- EBITDA: US\$ 213.9 mm⁻¹
- Net Debt / EBITDA: 0.1x

Revenue Breakdown (2014)



EBITDA Breakdown (2014)







SUCCESFUL GROWTH HISTORY

1974 SONDA Foundation in association with COPEC

1974 - 1983

- Joint Venture with Digital Equipment Corp.
- First full outsourcing services contract
- Applications for pension funds
- Applications for health insurance providers
- Banking industry applications
- First large systems integration project
- Launching of our first ERP

1984 – 2005 International Expansion

- Peru (1984) and Argentina (1986)
- Ecuador (1990) and Uruguay (1994)
- Traffic lights control system in Santiago and São Paulo
- Solutions for pensions funds in Argentina and Peru
- Banking projects in Indonesia, Thailand and Taiwan
- Colombia (2000)
- Mobile telephony projects in Brazil, Argentina and Paraguay
- Brazil (2002), Costa Rica (2003) and Mexico (2004)
- New Chilean identification system (Chilean Civil Registry)

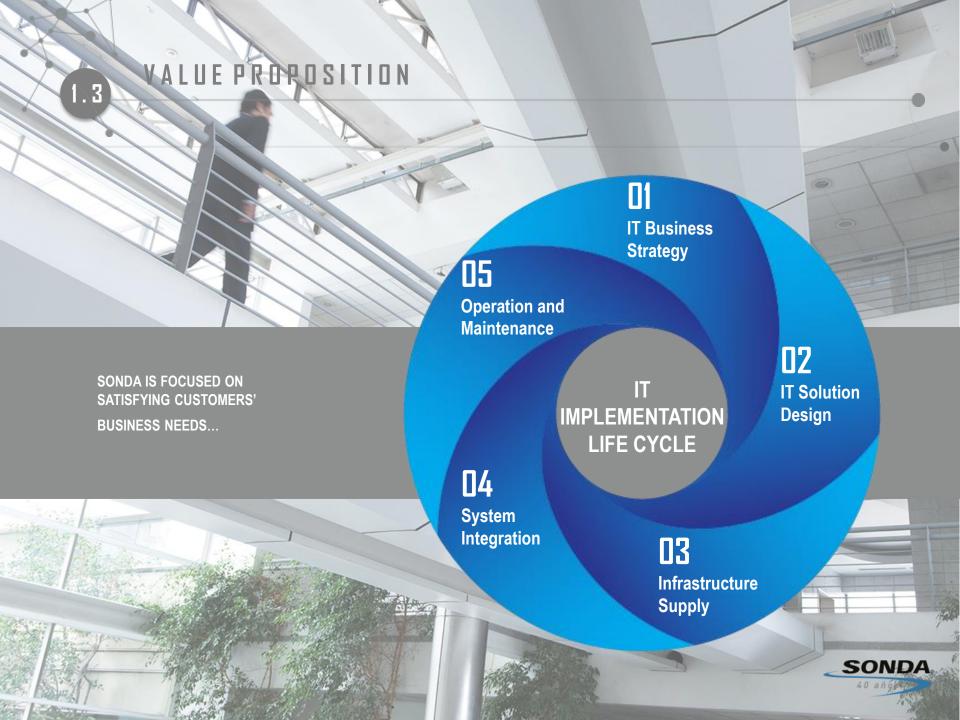
2006 - 2013 Regional Consolidation

- IPO (2006)
- Payment solution for Santiago's public transportation system (Transantiago)
- Livestock traceability (Uruguay and Colombia)
- Web -based solution for government procurement (Chile, Colombia, Argentina, Panama)
- Acquisitions (2006-2009): Qualita in Mexico, Procwork in Brazil and Red Colombia in Colombia
- Acquisitions (2010): Softeam, Telsinc and Kaizen in Brazil, NextiraOne in Mexico and Ceitech in Argentina
- Corporate Cloud Computing
- Acquisition of Quintec in Chile (2011)
- Payment solution for Ciudad de Panama's public transportation system (Metrobus)
- Acquisitions (2012): Pars and Elucid in Brazil
- New Headquarter and Datacenter in Brazil
- (2013): Opening of new TIER III Certified Mega Datacenter in Chile

2014

- · Acquisition of CTIS in Brazil.
- Successful placement of corporate bonds (CLP\$36,300 million).
- SONDA receives the highest CISCO qualification for Cloud services and communications.
- SONDA will provide a system to collect passenger fares for the Panama city subway, winning a ten year concession worth US\$12.2 million.
- SONDA is recognized as the main sales channel for HP servers in Latin America.
- CEEE awards SONDA with the contract to support the expansion and modernization of the electrical system in the State of Rio Grande do Sul in Brazil.
- The Chilean Uniformed Police renew their personal computers using the Managed Device Service from SONDA.
- SONDA is integrated into the Cisco Intercloud network.









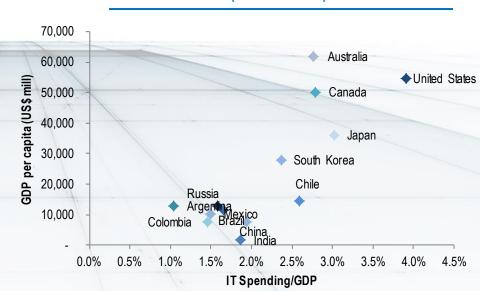
IT INDUSTRY IN LATAM



LATIN AMERICA, ONE OF THE FASTEST GROWING REGIONS IN THE WORD

IT Spending as a Percentage of GDP (December 2014)

- In Latin America, IT spending as a percentage of GDP is between 1.0% and 2.6%.
- In developed economies, IT spending as a percentage of GDP is over 2.6% and can reach up to 3.9%.
- The gap between the two markets has been reduced in recent years, due to higher IT spending growth in Latin America.









COMPANY HIGHLIGHTS





COMPANY HIGHLIGHTS



Leading Latin-American IT services company Presence in a growing and underpenetrated market

Diversified blue-chip customer base

Integrated one-stop shop business model

Solid track record of financial performance

Experienced management team backed by a strong board with solid corporate governance

Opportunity to continue growing through organic growth and acquisitions



LEADING LATIN-AMERICANIT SERVICES COMPANY

The one-stop shop for IT Services in Latin America

 Integrated solutions servicing clients at all stages of the IT adoption lifecycle

Long-standing presence in the region, focusing on long-term relationships with corporate clients

Presence in 10 countries and over 4,500 cities under coverage

- 4th largest provider of IT services in Latin America behind main global players
- Local competitors generally lack pan-regional presence

Strong positioning in Chile and increasing share in the rest of the region, particularly in Brazil

- Leader in Chile with ~15% market share in IT Services
- Integrated regional services network, strongly position SONDA to take advantage of the expansion of the Latin American IT market

Further consolidation in the region by acquiring and successfully integrating new acquisitions

SONDA is the largest Latin American-owned IT services provider

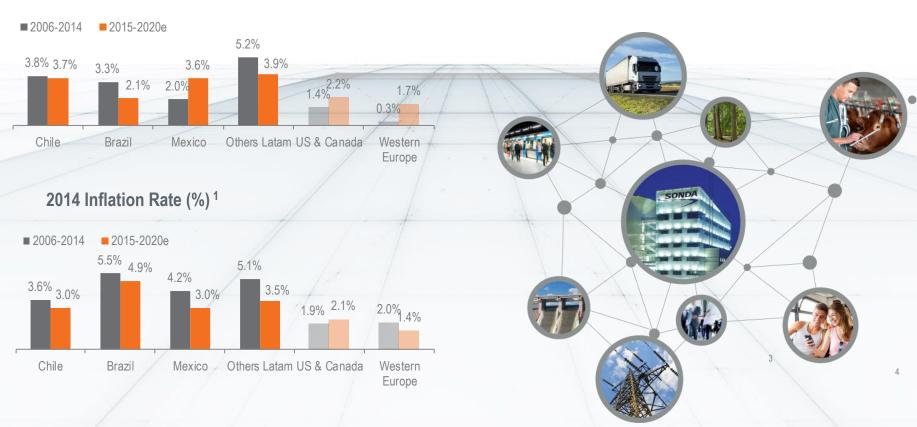




PRESENCE IN A GROWING AND UNDERPENETRATED MARKET

SONDA OPERATES IN A GROWING REGION WITH LOW RISK

GDP Growth (%)¹



¹Source: IMF



²Others LatAm Includes Argentina, Colombia, Costa Rica, Ecuador, Peru, Panama and Uruguay.

³Western Europe includes France, Germany, Italy, Netherlands, Spain and United Kingdom.



DIVERSIFIED BLUE-CHIP COSTUMER BASE

BASIS FOR A SOLID AND STABLE REVENUE STREAM

Client focus on blue-chip companies

- Large and medium size companies
- Regional clients

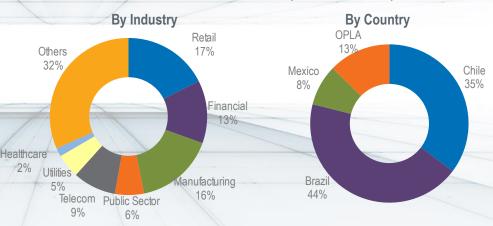
Long term relationship with clients

- Multiple contracts with clients that average 3 years
- Significant cross-selling
- ~60% of revenues derived from multi-year contracts and recurring revenue
- Solutions with countercyclical characteristics

Client, industry and geographic diversification

- More than 5,000 clients throughout the region
- 10 largest clients represent ~20% of consolidated revenue1
- No contracted service represents more than ~4.0% of revenue1
- No significant industry concentration
- Balanced geographical revenue mix, with exposure to all sizeable economies in Latam.

Revenue Breakdown (December 31, 2014)



Some of our Blue-Chip Clients

Ret	ail	Financial	Telecom	
labella.	McDonalds	Bradesco Itaú	Claro	
Cénco	sud	Grupo Santander	TIM	







Healthcare

CLC CLINICA LAS CONDES





Manufacturing



VALE SIGDO KOPPERS













Fonasa Fundación
Santa Fe de Bogotá



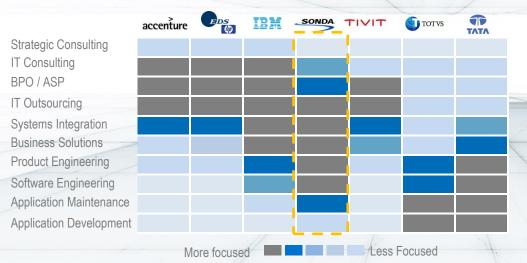






INTEGRATED ONE-STOP SHOP BUSINESS MODEL

Wide Range of Products and Services



- Unparallel capacity to deliver IT services through all the region
- Independent IT services provider with no restrains to offer the best technological solution available
- World-Class credentials













World-Leading IT Partners

Regional alliances with the principal global technology vendors

- Access to latest technology products
- International best practices
- Platform products serve as a base to provide other higher valueadded services and to develop long-term client relationships



























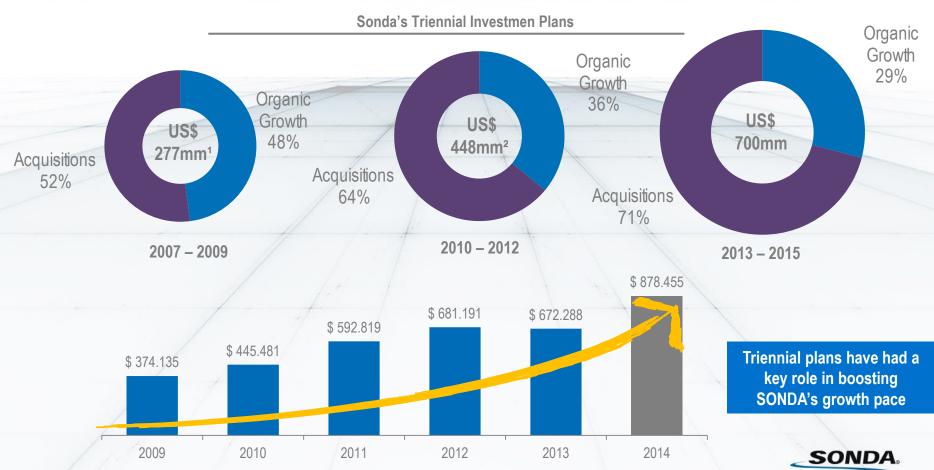


Source: SONDA

OPPORTUNITY TO CONTINUE GROWING

SUCCESFULL TRIENNIAL INVESTMENTS PLANS EXECUTED IN THE PAST

Since 2007, SONDA has invested around US\$360 mm in Capex for organic growth and approx. US\$ 600 mm in acquisitions



Note: Financial data translated to US\$ using the end of period exchange rate for 2014 \$606.75 CLP/USD



¹ Represents the amount of investment executed between 2007 and 2009.

² Represents the amount of investment executed from 2010 to 2012.

³ Note: Figures for 2006-2009 are under local GAAP, while figures since 2010 are under IFRS.

3.7

OPPORTUNITY TO CONTINUE GROWING

CLEAR M&A STRATEGY, BACKED BY SOLID EXECUTION

- Clear strategic rationale of increasing client base and enhancing IT offering
- Wide knowledge of the IT market and successful experience in acquiring and integrating IT companies
 - 30+ companies or businesses acquired since 1974, including eleven companies for a total of approx. US\$600 mm, since the IPO in 2006

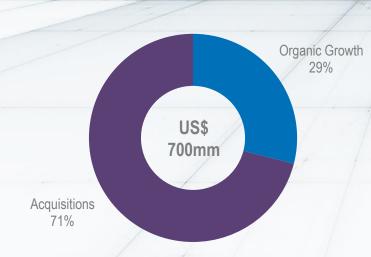
Year	Target	Country	Focus / Rationale	EV/Sales
2007	0007	Dil	Establish solid footprint in Brazil	0.0
2007	2007 PROCWORK		Become a relevant regional SAP integrator	– 0.9 x
2000	70	01.11	Establish solid footprint in Colombia	0.1.
2008	2008 @red	Colombia	Boost IT services	- 0.4 x
	Gricino	Dro-il	Strengthen position in Brazil	0.6 ×
	TELSING Collaboration Services	Brazil	Expand offerings of virtualization, communication and cloud computing services	— 0.6 x
	(KAIZEN	Brazil	Expand offerings of virtualization, communication and cloud computing services	0.4 x
2010		Movies	Strengthen position in Mexico	200
2010	nextiraOn	extica One Mexico	Expand offerings of virtualization, communication and cloud computing services	n.a
	SOFTEAM	Brazil	Enhance offerings of fiscal solutions	0.9 x
	CEITECH	Avacation	Increase presence in Argentina in IT infrastructure support	0.4 %
	CEITECH	Argentina	Enhance geographic coverage	– 0.4 x
		-77	Strengthen position in Chile and Colombia	
2011	QUINTEC	Pan-regional	Complement current offering	0.7 x
			Boost access to a growing regional retail industry	
2012	GB /	Brazil	Strengthen solutions offering for engineering and design industry in LatAm	0.7 x
2012	elucid	Brazil	Enhance regional offering of solutions for the utilities industry	1.1 x
2014		Drozil	Expertise in the public sector	0.4 ×
2014	CTIS	Brazil	Strengthen position in Brazil	- 0.4 x

OPPORTUNITY TO CONTINUE GROWING

2013-2015 TRIENNIAL INVESTMENT PLAN OF US\$700 MILLION

To continue developing SONDA's strategy of profitable growth, while maintaining a solid and stable financial position and taking advantage of growth opportunities in the IT industry in the region

2013-2015 Capex Breakdown



Organic Growth

- Focus in medium and large size companies with a wide multibrand offering approach
- Implement new Integration and IT Outsourcing solutions
- Boost services with high value-added
- Target high growth IT spending industries in the region
- Increase wallet-share with strategic clients with high IT spending

Inorganic Growth

- Focus in LatAm with emphasis in Brazil, Mexico and Colombia, and opportunistic approach in other regions
- Enhance the client base, strengthen offerings and accelerate business growth
- Wide knowledge of the IT market and successful experience in acquiring and integrating IT companies





SOLID TRACK RECORD OF FINANCIAL PERFORMANCE

Solid growth on the back of stable margins ...

- SONDA has been profitable every year since it was founded in 1974
- The Company has been able to maintain strong growth throughout the years



3.10

SOLID TRACK RECORD OF FINANCIAL PERFORMANCE

...coupled with profitability, low leverage and steady dividend payout ratio



Note: Financial data translated to US\$ using the end of period exchange rate for 2014 606,75CLP/USD



¹ Cash and cash equivalents for the calculation of Net Debt to EBITDA do not include short term investments.

² SONDA's dividend policy since 2009 has been based on a 50% payout ratio. Dividends are paid in 2 semi-annual installments.



EXPERIENCED MANAGEMENT TEAM BACKED BY A STRONG BOARD WITH SOLID CORPORATE GOVERNANCE

HIGH STANDARDS OF CORPORATE GOVERNANCE

- 4 Independent Directors out of a board of 9 members
- Entire board is elected every three years; cumulative voting is permitted for the election of directors

Name	Position	Yea SONDA	rs at Industry	Education
Raúl Vejar	CEO	33	33	Electronic Engineer
Rafael Osorio	CFO	34	34	Industrial Engineer
Eduardo Borba	CEO SONDA Brazil	7	20	BA,Systems Analyst
Raúl Sapunar	CEO SONDA CHILE	31	31	Electrical Engineer
Guido Camacho	CEO SONDA Mexico	9	37	Electronic Engineer
José Orlandini	Service Division Manager	30	33	Electrical Engineer
Alberto Merino	Commercial Development Manager	27	27	Electrical Engineer
Rodrigo Peña	Planning and IR Officer	11	22	MBA, Civil Engineer

Name	Selected Background
Mario Pavón (Chairman)	Director of I-Med, other SONDA affiliates and non-profit org.
Pablo Navarro (Vice President)	Director of Banco Internacional, Multicaja and others
Christian Samsing	Director of Banco Internacional Former CEO of Corpbanca
Jaime Pacheco	Held various executive positions at Oracle Chile from 1997 to 2009
Rosario Navarro	Director of TICs for Education in Fundación Chile and Chairwoman of "Docente al Día", a learning platform for teachers.
Juan Antonio Guzmán	Chairman of Clínica Indisa, Former Chairman of Cementos Polpaico, Former Ministry of Education
Mateo Budinich Diez	Executive Director of Conicyt, Former Director of Cámara de Comercio Chileno Americana
Hernán Marió Lores	Director of VTR and Mining Companies, Former CEO and CFO of Entel
Francisco Gutierrez	Director of Forus, SM SAAM S.A. and Echeverría Izquierdo



14

FINANCIAL REVIEW

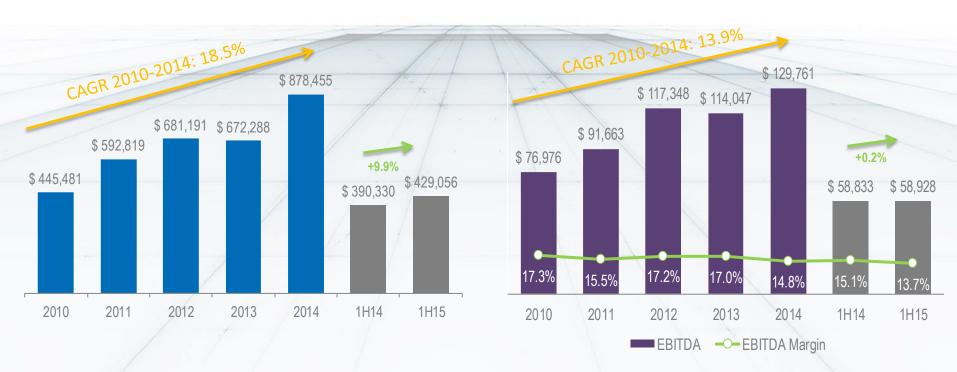
4.1

REVENUE AND EBITDA

Consolidated revenue CAGR of 18,5% from 2010 to 2014, which has been accompanied by a CAGR of 13,9% in EBITDA

Consolidated Revenue (CLP\$ million)

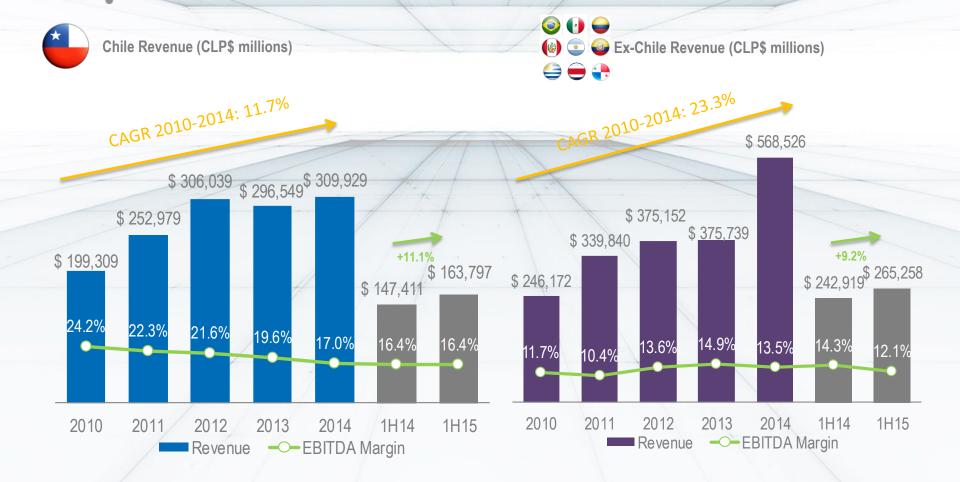
Consolidated EBITDA (CLP\$ million)





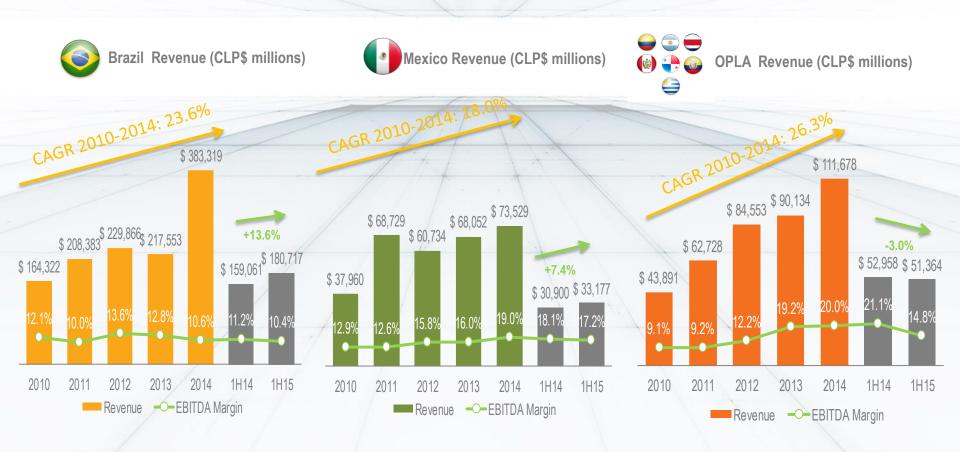
4.2

REVENUE AND EBITDA MARGIN





REVENUE AND EBITDA MARGIN







APPENDIX



SUMMARY INCOME STATEMENT

		Fiscal Year Ended December 31,					2010 – 1H15 CAGR	
(CLP\$ millions)	2010	2011	2012	2013	2014	LTM		
Total Revenues	445,481	592,819	681,191	672,288	878,455	917,181	18.5%	
Growth (%)		33.1%	14.9%	-1.3%	30.7%	4.4%		
Gross Profit	103,834	124,131	146,562	142,091	157,697	163,972	11.0%	
Margin (%)	23.3%	20.9%	21.5%	21.1%	18.0%	17.9%		
EBITDA	76,976	91,663	117,348	114,047	129,761	129,856	13.9%	
Margin (%)	17.3%	15.5%	17.2%	17.0%	14.8%	14.2%		
Growth (%)		19.1%	28.0%	-2.8%	13.8%	0.1%		
EBIT	58,118	68,968	85,556	83,834	88,067	88,453	10.9%	
Margin (%)	13.0%	11.6%	12.6%	12.5%	10.0%	9.6%		
Net Income to Shareholders	33,546	39,225	45,276	66,431	47,539	41,864	9.1%	
Margin (%)	7.5%	6.6%	6.6%	9.9%	5.4%	4.6%		
Growth (%)		16.9%	15.4%	46.7%	-28.4%	-11.9%		
Reported EPS	43.51	50.87	54.03	76.26	54.58	48.06	5.8%	





SUMMARY BALANCE SHEET

		Fiscal Year Ended December 31,				
(CLP\$ millions)	2010	2011	2012	2013	2014	2015
Cash and Equivalents	24,981	32,936	61,310	170,861	75,846	61,212
Short-term Investments	61,675	1,402	6,595	5,093	5,789	3,270
Current Accounts Receivable	122,878	177,839	173,321	145,287	226,319	219,400
PP&E	59,137	76,950	89,113	91,242	99,613	97,713
Goodwill	128,006	149,617	194,560	183,977	258,613	240,459
Other Assets	110,313	138,032	168,610	145,518	175,061	173,268
Total Assets	506,989	576,776	693,509	741,977	841,242	795,323
Current Accounts Payable	56,354	88,314	99,255	103,404	131,169	127,961
TotalDebt	86,970	123,892	105,523	94,117	98,592	94,125
Other Liabilities	68,770	55,250	90,223	69,083	108,924	86,232
Total Liabilities	212,094	267,455	295,001	266,604	338,686	308,318
Minority Interest	3,569	4,109	4,737	5,347	5,920	6,596
Common Equity	291,326	305,212	393,771	470,025	496,636	480,409
Total Liabilities and Equity	506,989	576,776	693,509	741,977	841,242	795,323



SUMMARY CASH FLOW STATEMENT

		/				
		Fiscal Year	Ended Dec	ember 31,		June, 30
(CLP\$ millions)	2010	2011	2012	2013	2014	2015
Net Cash Flows from (Used in) Operating Activities	58,646	33,447	89,656	93,720	66,784	17,201
Capex	(65,085)	(58,263)	(96,538)	(25,829)	(94,152)	(17,541)
Other	(47,216)	41,416	750	35,994	37,390	3,159
Net Cash Flows from (Used in) Investing Activities	(112,300)	(16,847)	(95,788)	10,165	(56,763)	(14,382)
Dividends Paid	(19,161)	(20,576)	(21,252)	(26,921)	(33,527)	(11,957)
Interest Paid	(2,722)	(3,019)	(4,821)	(1,754)	(4,110)	(1,642)
Other	(9,662)	15,204	67,807	33,001	(65,801)	(3,980)
Net Cash Flows from (Used in) Financing Activities	(31,544)	(8,391)	41,734	4,326	(103,438)	(17,579)
Effect of Exchange Rate Changes on Cash and Cash Equivalents	(1,431)	(254)	(7,227)	1,340	(1,600)	(2,617)
Net Increase (Decrease) in Cash and Cash Equivalents	(86,630)	7,955	28,374	109,551	(95,016)	(17,378)



6.0

SONDA®

investor.relations@sonda.com

Phone (56-2) 2 657 53 02

Teatinos 500,

Santiago, CHILE

www.SONDA.com

